Learning Concept Hierarchies from Text Corpora using Formal Concept Analysis

Philipp Cimiano

PCI@AIFB.UNI-KARLSRUHE.DE

Institute AIFB, University of Karlsruhe

Andreas Hotho HOTHO@CS.UNI-KASSEL.DE

Knowledge and Data Engineering Group, University of Kassel

Steffen Staab STAAB@UNI-KOBLENZ.DE

Institute for Computer Science, University of Koblenz-Landau

Abstract

We present a novel approach to the automatic acquisition of taxonomies or concept hierarchies from a text corpus. The approach is based on Formal Concept Analysis (FCA), a method mainly used for the analysis of data, i.e. for investigating and processing explicitly given information. We follow Harris' distributional hypothesis and model the context of a certain term as a vector representing syntactic dependencies which are automatically acquired from the text corpus with a linguistic parser. On the basis of this context information, FCA produces a lattice that we convert into a special kind of partial order constituting a concept hierarchy. The approach is evaluated by comparing the resulting concept hierarchies with hand-crafted taxonomies for two domains: tourism and finance. We also directly compare our approach with hierarchical agglomerative clustering as well as with Bi-Section-KMeans as an instance of a divisive clustering algorithm. Furthermore, we investigate the impact of using different measures weighting the contribution of each attribute as well as of applying a particular smoothing technique to cope with data sparseness.

1. Introduction

Taxonomies or concept hierarchies are crucial for any knowledge-based system, i.e. a system equipped with declarative knowledge about the domain it deals with and capable of reasoning on the basis of this knowledge. The reason why concept hierarchies are so important is that they allow to formulate rules in an abstract and concise way and thus facilitate the development, refinement and reuse of a knowledge-base. However, it is also well known that any knowledge-based system suffers from the so-called *knowledge acquisition bottle-neck*, i.e. the difficulty to actually model the domain in question. In order to partially overcome this problem we present a novel approach to automatically learning a concept hierarchy from a text corpus.

Making the knowledge implicitly contained in texts explicit is a great challenge. (Brewster et al., 2003) for example have argued that text writing and reading is in fact a process of background knowledge maintenance in the sense that basic domain knowledge is assumed, and only the relevant part of knowledge which is the issue of the text or article is mentioned in a more or less explicit way. Actually, knowledge can be found in texts at different levels of explicitness depending on the sort of text considered. Handbooks, textbooks or dictionaries for example contain explicit knowledge in form of definitions such as "a tiger is a mammal" or "mammals such as tigers, lions or elephants". In fact, some researchers have exploited such regular patterns to discover taxonomic or part-of relations in texts (Hearst, 1992; Charniak & Berland, 1999; Iwanska et al., 2000; Ahmad et al., 2003). However, it seems that the more technical and specialized the texts get, the less basic knowledge we find in them stated in an explicit way. Thus, an interesting alternative is to derive knowledge from texts by analyzing how certain terms are used rather than to look for their explicit definition. In these lines the *distributional hypothesis* (Harris, 1968) assumes that terms are similar to the extent to which they share similar linguistic contexts.

In fact, different methods have been proposed in the literature to address the problem of (semi-) automati-

cally deriving a concept hierarchy from text based on the distributional hypothesis. Basically, these methods can be grouped in two classes: the *similarity*-based methods on the one hand and the *set-theoretical* approaches on the other hand. Both methods adopt a vector-space model and represent a word or term as a vector containing features or attributes derived from a certain corpus. There is certainly a great divergence in which attributes are used for this purpose, but typically some sort of syntactic dependencies are used such as conjunctions, appositions (Caraballo, 1999) or verb-argument dependencies (Hindle, 1990; Pereira et al., 1993; Grefenstette, 1994; Faure & Nedellec, 1998). The first type of methods is characterized by the use of a similarity/distance measure in order to compute the pairwise similarity/distance between vectors corresponding to two words or terms in order to decide if they can be clustered or not. Some prominent examples for this type of method can be found in (Hindle, 1990; Pereira et al., 1993; Grefenstette, 1994; Faure & Nedellec, 1998; Caraballo, 1999; Bisson et al., 2000). Set-theoretical approaches partially order the objects according to the inclusion relations between their attribute sets (Petersen, 2002; Sporleder, 2002).

In this paper, we present a set-theoretical approach based on Formal Concept Analysis, a method mainly used for the analysis of data (Ganter & Wille, 1999). In order to derive attributes from a certain corpus, we parse it and extract verb/prepositional phrase (PP)-complement, verb/object and verb/subject dependencies. For each noun appearing as head of these argument positions we then use the corresponding verbs as attributes for building the formal context and then calculating the formal concept lattice on its basis.

Moreover, though different methods have been explored in the literature, there is actually a lack of comparative work concerning the task of automatically learning concept hierarchies with clustering techniques. However, as argued in (Cimiano et al., 2004c) ontology engineers need guidelines about the effectiveness, efficiency and trade-offs of different methods in order to decide which techniques to apply in which settings. Thus, we present a comparison along these lines between our FCA-based approach, hierarchical bottom-up (agglomerative) clustering and Bi-Section-KMeans as an instance of a divisive algorithm. In particular, we compare the learned concept hierarchies in terms of similarity with handcrafted reference taxonomies for two domains: tourism and finance. In addition, we examine the impact of using different information measures to weight the significance of a given object/attribute pair. Furthermore, we also investigate the use of a smoothing technique to cope with data sparseness.

The remainder of this paper is organized as follows: Section 2 briefly introduces Formal Concept Analysis and describes the nature of the concept hierarchies we automatically acquire. Section 3 describes the text processing methods we apply to automatically derive context attributes. In Section 4 we discuss in detail our evaluation methodology and present the actual results in Section 5. In particular, we present the comparison of the different approaches as well as the evaluation of the impact of different information measures as well as of our smoothing technique. Before concluding, we mention some open issues for further research in Section 6 and discuss some related work in Section 7.

2. Formal Concept Analysis

Formal Concept Analysis (FCA) is a method mainly used for the analysis of data, i.e. for investigating implicit intensional information derived from explicit extensional data. The data are structured into units which are formal abstractions of concepts of human thought allowing meaningful comprehensible interpretation (Ganter & Wille, 1999). Thus, FCA can be seen as a conceptual clustering technique as it also provides intensional descriptions for the abstract concepts or data units it produces. Central to FCA is the notion of a *formal context*:

Definition 1 (Formal Context)

A triple (G,M,I) is called a **formal context** if G and M are sets and $I \subseteq G \times M$ is a binary relation between G and M. The elements of G are called **objects**, those of M **attributes** and I the **incidence** of the context.

```
For A \subseteq G, we define: A' := \{ m \in M \mid \forall g \in A : (g, m) \in I \}
and dually for B \subseteq M: B' := \{ g \in G \mid \forall m \in B : (g, m) \in I \}
```

Intuitively speaking, A' is the set of all attributes common to the objects of A, while B' is respectively the set of all objects that have all attributes in B. Furthermore, we define what a *formal concept* is:

Definition 2 (Formal Concept)

A pair (A,B) is a **formal concept** of (G,M,I) if and only if $A \subseteq G$, $B \subseteq M$, A' = B and A = B'

In other words, (A,B) is a **formal concept** if the set of all attributes shared by the objects of A is identical with B and on the other hand A is also the set of all objects that have all attributes in B. A is then called the **extent** and B the **intent** of the formal concept (A,B). The formal concepts of a given context are naturally ordered by the **subconcept-superconcept relation** as defined by:

$$(A_1, B_1) \le (A_2, B_2) \Leftrightarrow A_1 \subseteq A_2 (\Leftrightarrow B_2 \subseteq B_1)$$

Thus, formal concepts are partially ordered with regard to inclusion of their extents or (which is equivalent) to inverse inclusion of their intent.

We now give some examples to illustrate our definitions. In the context of the tourism domain we all have for example the knowledge that things like a *hotel*, an *apartment*, a *car*, a *bike*, a *trip* or an *excursion* can be booked. Furthermore, we know that we can rent a *car*, a *bike* or an *apartment*. Moreover, we can drive a *car* or a *bike*, but only ride a *bike*¹. In addition, we know that we can join an *excursion* or a *trip*. We can now represent the formal context corresponding to this knowledge as a matrix (see Table 1). The lattice produced by FCA is depicted in Figure 1 (left)². It can be transformed into a special type of concept hierarchy as shown in Figure 1 (right) by removing the bottom element, introducing an ontological concept for each formal concept (named with the intent) and introducing a subconcept for each element in the extent of the formal concept in question. Finally, as FCA typically produces a high number of concepts, we compress the resulting hierarchy of ontological concepts by removing any inner node whose extension in terms of leave nodes subsumed is the same as the one of its child. In particular for the hierarchy in figure 1 (right) we would remove the *rideable* concept.

	bookable	rentable	driveable	rideable	joinable
hotel	X				
apartment	X	X			
car	X	X	X		
bike	X	X	X	X	
excursion	X				X
trip	X				X

Table 1: Tourism domain knowledge as formal context

At a first glance, it could be thought that the hierarchy depicted in Figure 1 (right) is not a concept hierarchy in the traditional sense as it also contains concepts with identifiers derived from verbs. However, from a formal point of view, concept identifiers have no meaning at all so that we could have just named the concepts with some other arbitrary symbols. The reason why it is handy to introduce 'meaningful' concept identifiers is for the purpose of easier human readability. In fact, if we adopt an extensional interpretation of our hierarchy, we have no problems asserting that the extension of the concept denoted by bike is a subset of the extension of the concept of the rideable objects in our world. This view is totally compatible with interpreting the concept hierarchy in terms of formal subsumption as given by the logical formula: $\forall x \ (bike(x) \rightarrow rideable(x))$. We thus conclude that from an extensional point of view the 'verb-like' concept identifiers have the same status

^{1.} According to the Longman Dictionary, in American English it is also possible to *ride* vehicles in general. However, for the purposes of our example we gloss over this fact.

^{2.} The Concept Explorer software was used to produce this lattice (see http://sourceforge.net/projects/conexp).

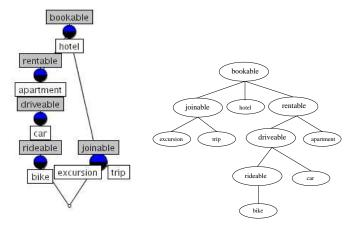


Figure 1: The lattice of formal concepts (left) and the corresponding hierarchy of ontological concepts (right) for the tourism example

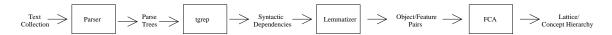


Figure 2: System Architecture

as any concept identifier in the standard sense. From an intensional point of view, there may even not exist a hypernym with the adequate intension to label a certain abstract concept, such that using a verb-like identifier may even be the most appropriate choice. For example, we could easily replace the identifiers *joinable*, *rideable* and *driveable* by *activity*, *two-wheeled vehicle* and *vehicle*, respectively. However, it is certainly difficult to substitute *rentable* by some 'meaningful' term denoting the same extension, i.e. all the things that can be rented.

It is also important to mention that we will only yield a valid concept hierarchy if our knowledge is sound and complete in the sense that every object-attribute pair is correct and we know all the attributes for a given object. In practice this assumption will certainly never be fulfilled such that all the learned concept hierarchies have to be merely regarded as approximations of concept hierarchies learned from sound and complete knowledge.

The task we are now focusing on is: given a certain number of terms referring to concepts relevant for the domain in question, can we derive a concept hierarchy between them? In terms of FCA, the objects are thus given and we need to find the corresponding attributes in order to build an incidence matrix, a lattice and then transform it into a corresponding concept hierarchy. In the following section, we describe how we acquire these attributes automatically from the underlying text collection.

3. Text Processing

As already mentioned in the introduction, in order to derive context attributes describing the terms we are interested in, we make use of syntactic dependencies between the verbs appearing in the text collection and the heads of the subject, object and PP (prepositional phrase)-complements they subcategorize. In fact, in previous experiments (Cimiano et al., 2004b) we found that using all these dependencies in general leads to better results than any subsets of them. In order to extract these dependencies automatically, we parse the text with LoPar, a trainable, statistical left-corner parser (Schmid, 2000). From the parse trees we then extract the

syntactic dependencies between a verb and its subject, object and PP-complement by using tgrep³. Finally, we also lemmatize the verbs as well as the head of the subject, object and PP-complement by looking up the lemma in the lexicon provided with LoPar. Lemmatization maps a word to its base form and is in this context used as a sort of normalization of the text. Figure 2 illustrates this process. Let's take for instance the following two sentences:

The museum houses an impressive collection of medieval and modern art. The building combines geometric abstraction with classical references that allude to the Roman influence on the region.

After parsing these sentences, we would extract the following syntactic dependencies:

```
houses_subj(museum)
houses_obj(collection)
combines_subj(building)
combines_obj(abstraction)
combine_with(references)
allude_to(influence)
```

By the lemmatization step, *references* is mapped to its base form *reference* and *combines* and *houses* to *combine* and *house*, respectively, such that we yield as a result:

```
house_subj(museum)
house_obj(collection)
combine_subj(building)
combine_obj(abstraction)
combine_with(reference)
allude_to(influence)
```

In addition, there are three further important issues to consider:

- 1. the output of the parser can be erroneous, i.e. not all derived verb/object dependencies are correct,
- 2. not all the derived dependencies are 'interesting' in the sense that they will help to discriminate between the different objects,
- 3. the assumption of completeness of information will never be fulfilled, i.e. the text collection will never be big enough to find all the possible occurrences (compare (Zipf, 1932)).

To deal with the first two problems, we weight the object/attribute pairs with regard to a certain information measure and consider only those verb/argument relations for which this measure is above some threshold t. In particular, we explore the following three information measures (compare (Cimiano et al., 2003a) and (Cimiano et al., 2004b)):

$$\begin{split} &Conditional(n,v) = P(n|v_{arg}) = \frac{f(n,v_{arg})}{f(v_{arg})} \\ &Hindle(n,v_{arg}) = P(n|v_{arg})\log\frac{P(n|v_{arg})}{P(n)} \\ &Resnik(n,v_{arg}) = S_R(v_{arg})\,Hindle(n,v_{arg}) \\ &\text{where } S_R(v_{arg}) = \sum_{n'} P(n'|v_{arg})\log\frac{P(n'|v_{arg})}{P(n')}. \end{split}$$

^{3.} see http://mccawley.cogsci.uiuc.edu/corpora/treebank3.html

Furthermore, $f(n, v_{arg})$ is the number of occurrences of a term n as argument arg of a verb v, $f(v_{arg})$ is the number of occurrences of verb v with such an argument and P(n) is the relative frequency of a term n compared to all other terms. The first information measure is simply the conditional probability of the term n given the argument arg of a verb v. The second measure Hindle(n,v) is based on the mutual information measure and was used by (Hindle, 1990) for discovering groups of similar terms. The third measure is inspired by the work of (Resnik, 1997) and introduces an additional factor $S_R(n, v_{arg})$ which takes into account all the terms appearing in the argument position arg of the verb v in question. In particular, the factor measures the relative entropy of the prior and posterior (considering the verb it appears with) distributions of n and thus the 'selectional strength' of the verb at a given argument position. It is important to mention that in our approach the values of all the above measures are normalized into the interval [0,1].

The third problem requires smoothing of input data. In fact, when working with text corpora, data sparseness is always an issue (Zipf, 1932). A typical method to overcome data sparseness is smoothing (Manning & Schuetze, 1999) which in essence consists in assigning non-zero probabilities to unseen events. For this purpose we apply the technique in (Cimiano et al., 2003b) in which mutually similar terms are clustered with the result that an occurrence of an attribute with the one term is also counted as an occurrence of that attribute with the other term. As similarity measures we examine the *Jaccard, Cosine, L1 norm, Jensen-Shannon divergence* and *Skew Divergence* measures analyzed and described in (Lee, 1999). We cluster all the terms which are mutually similar with regard to the similarity measure in question, thus artificially creating more attribute/object pairs and obtaining non-zero frequencies for events not found in the corpus, the overall result being a 'smoothing' of the relative frequency landscape by assigning some non-zero relative frequencies to combinations of verbs and objects which were actually not found in the corpus. Here follows the formal definition of mutual similarity:

Definition 3 (Mutual Similarity)

Two terms n_1 and n_2 are mutually similar iff $n_2 = argmax_{n'}sim(n_1, n')$ and $n_1 = argmax_{n'}sim(n_2, n')$.

According to this definition, two terms n_1 and n_2 are mutually similar if n_1 is the most similar term to n_2 with regard to the similarity measure in question and the other way round. Figure 3 (left) shows an example of a lattice which was automatically derived from a set of texts acquired from http://www.lonelyplanet.com as well as http://www.all-in-all.de, a web page containing information about the history, accommodation facilities as well as activities of $Mecklenburg\ Vorpommern$, a region in northeast Germany. We only extracted verb/object pairs for the terms in Table 1 and used the conditional probability to weight the significance of the pairs. For excursion, no dependencies were extracted and therefore it was not considered when computing the lattice. The corpus size was about a million words and the threshold used was t=0.005. Assuming that car and bike are mutually similar, they would be clustered, i.e. car would get the attribute startable and startable and startable and startable are in the extension of one and the same concept.

4. Evaluation

In order to evaluate our approach we need to assess how good the automatically learned ontologies reflect a given domain. One possibility would be to compute how many of the sub-/superconcept relations in the automatically learned ontology are correct. This is for example done in (Hearst, 1992) or (Caraballo, 1999). However, as our as well as many other approaches (compare (Hindle, 1990; Pereira et al., 1993; Grefenstette, 1994)) do not produce appropriate names for the abstract concepts produced by FCA and the other clustering algorithms, it seems difficult to assess the validity of a given sub-/superconcept relation. Another possibility is to compute how 'similar' the automatically learned concept hierarchy is with respect to a given hierarchy for the domain in question. Here the crucial question is how to define similarity between concept hierarchies. Though there is a great amount of work in the AI community on how to compute the similarity between trees (Zhang et al., 1992; Goddard & Swart, 1996), concept lattices (Belohlavek, 2000), conceptual graphs (Maher, 1993; Myaeng & Lopez-Lopez, 1992) and (plain) graphs (Chartrand et al., 1998; Zhang et al., 1996), it is

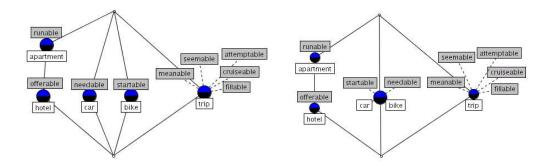


Figure 3: Examples of lattices automatically derived from tourism-related texts without smoothing (left) and with smoothing (right)

not clear how these similarity measures also translate to concept hierarchies. An interesting work in these lines is the one presented in (Maedche & Staab, 2002) in which ontologies are compared along different levels: semiotic, syntactic and pragmatic. In particular, the authors present measures to compare the lexical and taxonomic overlap between two ontologies. Furthermore, they also present an interesting study in which different subjects were asked to model a tourism ontology. The resulting ontologies are compared in terms of the defined similarity measures thus yielding the agreement of different subjects on the task of modeling an ontology.

In order to formally define our evaluation measures, we introduce a *core ontology* model in line with the ontological model presented in (Stumme et al., 2003):

Definition 4 (Core Ontology)

A core ontology is a structure $O := (C, root, \leq_C)$ consisting of (i) a set C of concept identifiers,(ii) a designated root element representing the top element of the (iii) partial order \leq_C on $C \cup \{root\}$ called concept hierarchy or taxonomy.

For the sake of notational simplicity we adopt the following convention: given an ontology O_i , the corresponding set of concepts will be denoted by C_i and the partial order representing the concept hierarchy by $<_{C_i}$.

It is important to mention that in the approach presented here, terms are directly identified with concepts, i.e. we neglect the fact that terms can be polysemous.⁴ Now, the Lexical Recall (LR) of two ontologies O_1 and O_2 is measured as follows:⁵

$$LR(O_1, O_2) = \frac{|C_1 \cap C_2|}{|C_2|}$$

Take for example the concept hierarchies O_{auto} and O_{ref} depicted in Figure 4. In this example, $LR(O_{auto}, O_{ref}) = \frac{5}{11} = 45.45\%$.

In order to compare the taxonomy of two ontologies, we use the *semantic cotopy* (SC) presented in (Maedche & Staab, 2002). The semantic cotopy of a concept is defined as the set of all its super- and subconcepts:

$$SC(c_i, O_i) := \{c_j | c_j \in C_i \land c_i \leq_C c_j \text{ or } c_j \leq_C c_i\},$$

In what follows we illustrate these and other definitions on the basis of several example concept hierarchies. Take for instance the concept hierarchies in Figure 5. We assume that the left concept hierarchy has

^{4.} In principle, FCA is able to account for polysemy of terms; see the discussion of open issues in Section 6.

^{5.} As the terms to be ordered hierarchically are given there is no need to measure the lexical precision.

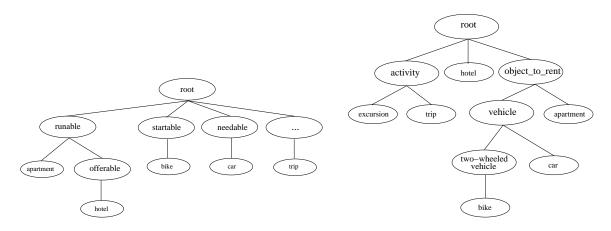


Figure 4: Example for an automatically acquired concept hierarchy O_{auto} (left) compared to the reference concept hierarchy O_{ref} (right)

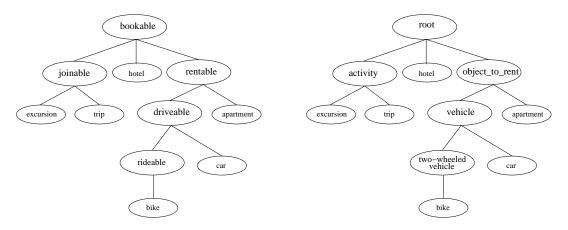


Figure 5: Example for a perfectly learned concept hierarchy $O_{perfect}$ (left) compared to the reference concept hierarchy O_{ref} (right)

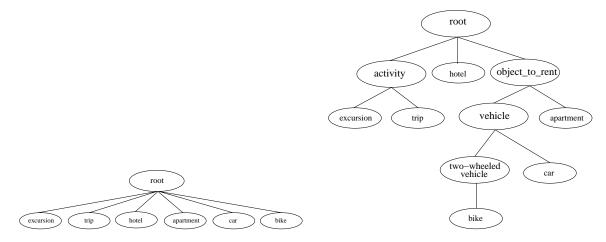


Figure 6: Example for a trivial concept hierarchy $O_{trivial}$ (left) compared to the reference concept hierarchy O_{ref} (right)

been automatically learned with our FCA approach and that the concept hierarchy on the right is a handcrafted one. Further, it is important to point out that the left ontology is, in terms of the arrangement of the leave nodes and abstracting from the labels of the inner nodes, a perfectly learned concept hierarchy. This should thus be reflected by a maximum similarity between both ontologies. The semantic cotopy of the concept *vehicle* in the right ontology in Figure 5 is for example {*car,bike,two-wheeled vehicle,vehicle,object_to_rent*} and the semantic cotopy of *driveable* in the left ontology is {*bike,car,rideable,driveable,rentable,bookable*}. It becomes thus already clear that comparing the common cotopies of both concepts will not yield the desired results, i.e. a maximum similarity between both concepts. Thus we use a modified version SC' of the semantic cotopy in which we only consider the concepts common to both concept hierarchies in the semantic cotopy SC' (compare (Cimiano et al., 2004b; 2004c)), i.e.

$$SC'(c_i, O_1, O_2) := \{c_j | c_j \in C_1 \cap C_2 \land (c_j \leq_{C_1} c_i \lor c_i \leq_{C_1} c_j)\}$$

By using the common semantic cotopy we thus exclude from the comparison concepts such as runable, offerable, needable, activity, vehicle etc. which are only in one ontology. So, the common cotopy SC' of the concepts vehicle and driveable is identical in both ontologies in Figure 5, i.e. $\{bike, car\}$ thus representing a perfect overlap between both concepts, which certainly corresponds to our intuitions about the similarity of both concepts. However, let's now consider the concept hierarchy in Figure 6. The common cotopy of the concept bike is $\{bike\}$ in both concept hierarchies. In fact, every leave concept in the left concept hierarchy has a maximum overlap with the corresponding concept in the right ontology. This is certainly undesirable and in fact leads to very high baselines when comparing such trivial concept hierarchies with a reference standard (compare our earlier results in (Cimiano et al., 2004b) and (Cimiano et al., 2004c)). Thus, we introduce a further modification of the semantic cotopy by excluding the concept itself from its common semantic cotopy, i.e:

$$SC''(c_i, O_1, O_2) := \{c_i | c_i \in C_1 \cap C_2 \land (c_i <_{C_1} c_i \lor c_i <_{C_1} c_i)\}$$

This maintains the perfect overlap between *vehicle* and *driveable* in the concept hierarchies in Figure 5, while yielding empty common cotopies for all the leave concepts in the left ontology of Figure 6. Now, according to Maedche et al. the taxonomic overlap (\overline{TO}) of two ontologies O_1 and O_2 is computed as follows:

$$\overline{TO}(O_1, O_2) = \frac{1}{|C_1|} \sum_{c \in C_1} TO(c, O_1, O_2)$$

where

$$TO(c,O_1,O_2) := \left\{ \begin{array}{ll} TO'(c,O_1,O_2) & \text{if} c \in C_2 \\ TO''(c,O_1,O_2) & \text{if} c \not\in C_2 \end{array} \right.$$

and TO' and TO" are defined as follows:

$$TO'(c, O_1, O_2) := \frac{|SC(c, O_1, O_2) \cap SC(c, O_2, O_1)|}{|SC(c, O_1, O_2) \cup SC(c, O_2, O_1)|}$$

$$TO''(c, O_1, O_2) := \max_{c' \in C_2} TO'(c', O_1, O_2)$$

So, TO' gives the similarity between concepts which are in both ontologies by comparing their respective semantic cotopies. In contrast, TO'' gives the similarity between a concept $c \in C_1$ and that concept c' in C_2 which maximizes the overlap of the respective semantic cotopies, i.e. it makes an optimistic estimation assuming an overlap that just does not happen to show up at the immediate lexical surface (compare (Maedche & Staab, 2002)). The taxonomic overlap $\overline{TO}(O_1, O_2)$ between the two ontologies is then calculated by averaging over all the taxonomic overlaps of the concepts in C_1 . In our case it doesn't make sense to calculate the semantic cotopy for concepts which are in both ontologies as they will be leave nodes and thus their common semantic cotopies SC'' empty. Thus, we calculate the taxonomic overlap between two ontologies as follows:

$$\overline{TO'}(O_1, O_2) = \frac{1}{|C_1 \setminus C_2|} \sum_{c \in C_1 \setminus C_2} max_{c' \in C_2 \cup \{root\}} \frac{|SC''(c, O_1, O_2) \cap SC''(c, O_2, O_1)|}{|SC''(c, O_1, O_2) \cup SC''(c, O_2, O_1)|}$$

Finally, as we do not only want to compute the taxonomic overlap in one direction, we introduce the precision, recall and an F-Measure calculating the harmonic mean of both:

$$\begin{split} &P(O_1,O_2) = \overline{TO'}(O_1,O_2) \\ &R(O_1,O_2) = \overline{TO'}(O_2,O_1) \\ &F(O_1,O_2) = \frac{2 \cdot P(O_1,O_2) \cdot R(O_1,O_2)}{P(O_1,O_2) + R(O_1,O_2)} \end{split}$$

The importance of balancing recall and precision against each other will be clear in the discussion of a few examples below. Let's consider for example the concept hierarchy $O_{perfect}$ in Figure 5. For the five concepts bookable, joinable, rentable, driveable and rideable we find a corresponding concept in O_{ref} with a maximum taxonomic overlap TO' and the other way round for the concepts activity, object_to_rent, vehicle and two-wheeled-vehicle in O_{ref} , such that $P(O_{perfect}, O_{ref}) = R(O_{perfect}, O_{ref}) = F(O_{perfect}, O_{ref}) = 100\%$.

In the concept hierarchy $O_{\downarrow R}$ (compare Figure 7) the precision is still 100% for the same reasons as above, but due to the fact that the *rideable* concept has been removed there is no corresponding concept for *two-wheeled-vehicle*. The concept maximizing the taxonomic similarity in O_{ref} for *two-wheeled-vehicle* is *driveable* with a taxonomic overlap of 0.5. The recall is thus $R(O_{\downarrow R}, O_{ref}) = \overline{TO'}(O_{ref}, O_{\downarrow R}) = \frac{1+1+1+\frac{1}{2}}{4} = 87.5\%$ and the F-Measure decreases to $F(O_{\downarrow R}, O_{ref}) = 93.33\%$.

In the concept hierarchy of $O_{\downarrow P}$ in Figure 8, an additional concept planable has been introduced, which reduces the precision to $P(O_{\downarrow P}, O_{ref}) = \frac{1+1+1+1+\frac{1}{2}}{5} = 90\%$, while the recall stays obviously the same at $R(O_{O_{\downarrow P}}, O_{ref}) = 100\%$ and thus the F-Measure is $F(O_{\downarrow P}, O_{ref}) = 94.74\%$. It becomes thus clear why it is important to measure the precision and recall of the automatically learned concept hierarchies and balance them against each other by the harmonic mean or F-Measure.

For the automatically learned concept hierarchy O_{auto} in Figure 4 the Precision is $P(O_{auto},O_{ref})=\frac{\frac{2}{5}+\frac{1}{5}+1+\frac{1}{2}+\frac{1}{2}}{5}=50\%$, the Recall $R(O_{auto},O_{ref})=\frac{\frac{1}{2}+\frac{3}{5}+\frac{2}{5}+1}{4}=62.5\%$ and thus the F-Measure

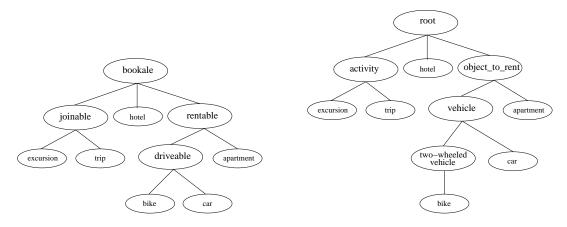


Figure 7: Example for a concept hierarchy with lower recall (O_{\downarrow_R}) compared to the reference concept hierarchy O_{ref}

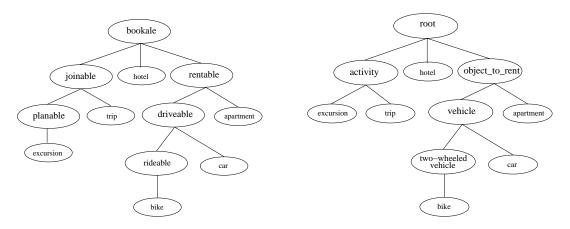


Figure 8: Example for a concept hierarchy with lower precision (O_{\downarrow_P}) compared to reference concept hierarchy O_{ref}

 $F(O_{auto}, O_{ref}) = 55.56\%.$

As a comparison, for the trivial concept hierarchy $O_{trivial}$ in Figure 6 we get

 $P(O_{auto}, O_{ref}) = 100\%$ (per definition), $R(O_{auto}, O_{ref}) = \frac{\frac{2}{6} + \frac{3}{6} + \frac{2}{6} + \frac{1}{6}}{4} = 33.33\%$ and $F(O_{auto}, O_{ref}) = 50\%$. It is imporant to mention that though in our toy examples the difference with respect to these measures between the automatically learned concept hierarchy O_{auto} and the trivial concept hierarchy $O_{trivial}$ is not so big, when considering real-world concept hierarchies with a much higher number of concepts it is clear that the F-Measures for trivial concept hierarchies will be very low (see the results in Section 5).

Finally, we also calculate the harmonic mean of the lexical recall and the F-Measure as follows:

$$F'(O_1, O_2) = \frac{2 \cdot LR(O_1, O_2) \cdot F(O_1, O_2)}{LR(O_1, O_2) + F(O_1, O_2)}$$

For the automatically learned concept hierarchy O_{auto} , we get for example $F'(O_1,O_2)=\frac{2\cdot45\cdot45\%\cdot55.56\%}{45\cdot45\%+55.56\%}=50\%$.

5. Results

As already mentioned above, we evaluate our approach on two domains: tourism and finance. The ontology for the tourism domain is the reference ontology of the comparison study in (Maedche & Staab, 2002), which was modeled by an experienced ontology engineer. The finance ontology is basically the one developed within the GETESS project (Staab et al., 1999); it was designed for the purpose of analyzing German texts on the Web, but also English labels are available for many of the concepts. Moreover, we manually added the English labels for those concepts whose German label has an English counterpart with the result that most of the concepts (>95%) finally yielded also an English label. The tourism domain ontology consists of 289 concepts, while the finance domain ontology is bigger with a total of 1178 concepts.

As domain-specific text collection for the tourism domain we use texts acquired from the above mentioned web sites, i.e. from *http://www.lonelyplanet.com* as well as from *http://www.all-in-all.de*. Furthermore, we also used a general corpus, the British National Corpus⁷. Altogether the corpus size was over 118 Million tokens. For the finance domain we considered Reuters news from 1987 with over 185 Million tokens⁸.

5.1 Formal Concept Analysis

Figures 9 and 10 show the results of our FCA-based approach in terms of the measures described in Section 4 on the tourism and finance datasets. Obviously, the precision increases proportionally to the threshold t, i.e. the more irrelevant information we cut off. In contrast, the recall decreases for the same reason, being close to 0 from threshold 0.7 on. The reason is that from this threshold on, our approach is producing only trivial hierarchies, i.e. as the objects have no attributes in common, a formal concept is created for each object or term. All these formal concepts then are put directly between the top and bottom formal concepts such that after our compacting step we yield a trivial concept hierarchy as shown in Figure 6 (left). As there are no non-common concepts in such a trivial concept hierarchy, the precision is by definition 100%.

The best F-Measure for the tourism dataset is $F_{FCA,tourism}=42.95\%$ (t=0.005), corresponding to a precision of $P_{FCA,tourism}=31.86\%$ and a recall of $R_{FCA,tourism}=65.89\%$. For the finance dataset, the corresponding values are $F_{FCA,finance}=38.44\%$, $P_{FCA,finance}=33.48\%$ and $R_{FCA,finance}=45.12\%$. The Lexical Recall obviously also decreases with increasing threshold t such that overall the F-Measure F' also decreases inverse proportionally to t (compare Figure 10). The best results are $F'_{FCA,tourism}=43.81\%$ for the tourism dataset and $F'_{FCA,finance}=41.03\%$ for the finance dataset. The reason that the results on the finance dataset are slightly lower is probably due to the more technical nature of the domain (compared to the tourism domain) and also to the fact that the concept hierarchy to be learned is bigger.

^{6.} Certainly, there were some concepts which did not have a direct counterpart in the other language.

^{7.} http://www.natcorp.ox.ac.uk/

^{8.} http://www.daviddlewis.com/resources/testcollections/reuters21578/

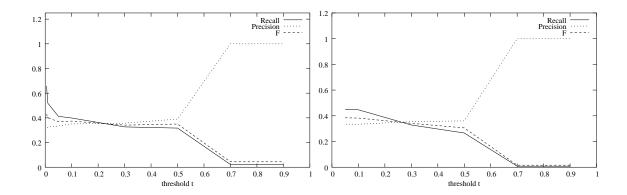


Figure 9: Precision, Recall and F-Measure for the FCA-based approach on the tourism (left) and finance (right) domains

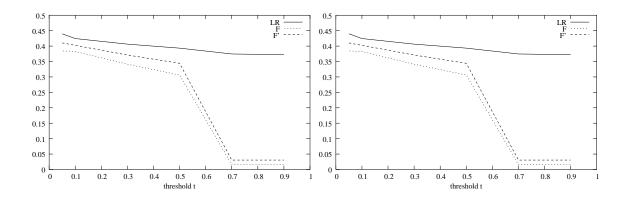


Figure 10: Lexical Recall and F-Measures F, F' for the FCA-based approach on the tourism (left) and finance (right) domains

5.2 Comparison

In order to evaluate our FCA-based approach, we compare it with hierarchical agglomerative clustering and Bi-Section-KMeans. Hierarchical agglomerative clustering (compare (Duda et al., 2001)) is a similarity-based bottom-up clustering technique in which at the beginning every term forms a cluster of its own. Then the algorithm iterates over the step that merges the two most similar clusters still available, until one arrives at a universal cluster that contains all the terms.

In our experiments, we use three different strategies to calculate the similarity between clusters: *complete*, *average* and *single*-linkage. The three strategies may be based on the same similarity measure between terms, i.e. the cosine measure in our experiments, but they measure the similarity between two non-trivial clusters in different ways.

Single linkage defines the similarity between two clusters P and Q as $\max_{p\in P, q\in Q} sim(p,q)$, considering the closest pair between the two clusters. Complete linkage considers the two most dissimilar terms, i.e. $\min_{p\in P, q\in Q} sim(p,q)$. Finally, average-linkage computes the average similarity of the terms of the two clusters, i.e. $\frac{1}{|P||Q|}\sum_{p\in P, q\in Q} sim(p,q)$. The reader should note that we prohibit the merging of clusters with similarity 0 and rather order them under a fictive universal cluster 'root'. This corresponds exactly to the way FCA creates and orders objects with no attributes in common. The time complexity of a naive implementation of agglomerative clustering is $O(n^3)$, while efficient implementations have a worst-time complexity of $O(n^2 \log n)$ for complete and average linkage and $O(n^2)$ for single linkage (compare (Day & Edelsbrunner, 1984)).

Bi-Section-KMeans is defined as an outer loop around standard KMeans (Steinbach et al., 2000). In order to generate k clusters, Bi-Section-KMeans repeatedly applies KMeans. Bi-Section-KMeans is initiated with the universal cluster containing all terms. Then it loops: It selects the cluster with the largest variance 10 and it calls KMeans in order to split this cluster into exactly two subclusters. The loop is repeated k-1 times such that k non-overlapping subclusters are generated. As similarity measure we also use the cosine measure. The complexity of Bi-Section-KMeans is $O(k \cdot n)$. As we want to generate a complete cluster tree with n clusters the complexity is thus $O(n^2)$. Furthermore, as Bi-Section-KMeans is a randomized algorithm, we produce ten runs and average the obtained results.

We compare the different approaches along the lines of the measures described in Section 4. Figure 11 shows the results in terms of F-Measure F' for both domains and all the clustering approaches. First of all it seems important to discuss the baselines for our approach. The baselines for our approach are the trivial concept hiearchies which are generated when no objects have attributes in common. Such trivial concept hierarchies are generated from threshold 0.7 on our datasets (compare Figure 11). While the baselines for FCA and the agglomerative clustering algorithm are the same, Bi-Section-KMeans is producing a hierarchy by random binary splits which results in higher F' values. These trivial hierarchies represent an absolute baseline in the sense that no algorithm could perform worse. The results on Figure 11 however show that all the approaches considered are well above the baseline for a threshold lower than 0.5. It can also be seen in Figure 11 that our FCA-based approach performs better than the other approaches on both domains. On the tourism domain, the second best result is achieved by the agglomerative algorithm with the single-linkage strategy, followed by the ones with average-linkage and complete-linkage (in this order), while the worst results are obtained when using Bi-Section-KMeans (compare Table 2). On the finance domain, the second best results are achieved by the agglomerative algorithm with the complete-linkage strategy followed by the one with the average-linkage strategy, Bi-Section-KMeans and the one with the single-linkage strategy (in this order). Overall, it is valid to claim that FCA outperforms the other clustering algorithms on both datasets. When having a closer look at Table 2 the reason for this also becomes clear, i.e. FCA has a much higher recall than the other approaches, while the precision is more or less comparable. This is due to the fact that FCA generates a higher number of concepts than the other clustering algorithms thus increasing the recall. Interestingly, at the same time the precision of these concepts remains reasonably high thus also yielding higher F-Measures F and F'.

^{9.} See also http://www-csli.stanford.edu/ \sim schuetze/completelink.html on this topic.

^{10.} Though we don't make use of it in our experiments, it is also possible to select the largest cluster for splitting.

	Tourism			Finance				
	P	R	F	F'	P	R	F	F'
FCA	31.86%	65.89%	42.95%	43.81%	33.48%	45.12%	38.44%	41.03%
Complete Linkage	34.67%	31.98%	33.27%	36.85%	24.56%	25.65%	25.09%	33.35%
Average Linkage	35.21%	31.46%	33.23%	36.55%	29.51%	24.65%	26.86%	32.92%
Single Linkage	34.78%	28.71%	31.46%	38.57%	25.23%	22.44%	23.57%	32.15%
Bi-Section-KMeans	32.85%	28.71%	30.57%	36.42%	32.85%	21.77%	26.66%	32.77%

Table 2: Results of the comparison of different clustering approaches

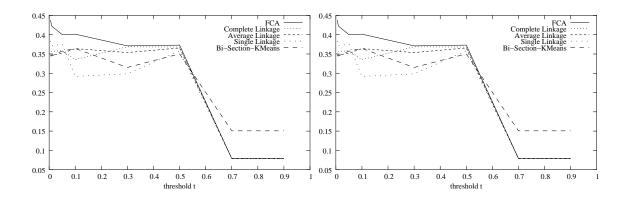


Figure 11: Comparison of different clustering approaches in terms of F': Results for the tourism (left) and finance (right) domain

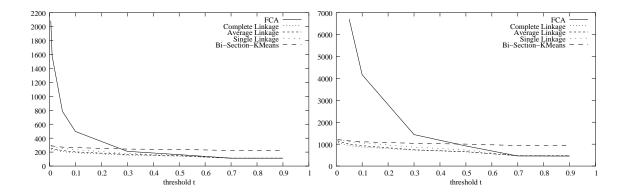


Figure 12: Sizes of concept hierarchies for the different approaches on the tourism (left) and finance (right) domains: number of concepts over threshold t

An interesting question is thus how big the produced concept hierarchies are. Figure 12 shows the size of the concept hierarchies in terms of number of concepts over the threshold parameter t for the different approaches on the tourism domain. First of all it is important to explain why the number of concepts is different for the different agglomerative algorithms as well as Bi-Section-KMeans as in principle the size should always be $2 \cdot n$, where n is the number of objects to be clustered. However, as objects with no similarity to other objects are added directly under the fictive root element, the size of the concept hierarchies varies depending on the way the similarities are calculated. In general, the sizes of the agglomerative and divisive approaches are similar, while at lower thresholds FCA yields concept hierarchies with much higher number of concepts. From threshold 0.3 on, the sizes of the hierarchies produced by all the different approaches are quite similar.

5.3 Information Measures

As already anticipated in Section 3, the different information measures are also subject of our analysis. Table 3 gives the best results for the different clustering approaches and information measures. It can be concluded from these results that using the *Hindle* or *Resnik* measures in general produces worse results. In particular, the *Resnik* measures yield the worst results for almost all combinations except for the FCA-based approach where it even beats the *Conditional* measure on the finance dataset. Overall, the use of the *Conditional* information measure seems reasonable.

5.4 Smoothing

We applied our smoothing method described in section 3 to both datasets in order to find out in how far the clustering of terms improves the results of the FCA-based approach. As information measure we use in this experiment the conditional probability as it performs reasonably well as shown in Section 5.3. In particular we used the following similarity measures: the cosine measure, the Jaccard coefficient, the L1 norm as well as the Jensen-Shannon and the Skewed divergences (compare (Lee, 1999)). Table 4 shows the results for the different similarity measures. The *Skew Divergence* is excluded because it did not yield any mutually similar terms. The tables in appendix A list the mutually similar terms for the different domains and similarity measures. The results are unfortunately negative in this respect as compared to the baseline only clustering terms with the cosine measure slightly improved the results on the tourism domain. Actually, in general clustering makes the results even worse than without clustering.

	Conditional	Hindle	Resnik				
FCA							
Tourism	43.81%	43.16%	41.00%				
Finance	41.03%	40.60%	41.18 %				
	Complete Linkage						
Tourism	36.85%	27.56%	23.52%				
Finance	33.35%	22.29%	22.96%				
	Average Linkage						
Tourism	36.55%	26.90%	23.93%				
Finance	32.92%	23.78%	23.26%				
	Single Linkage						
Tourism	38.57%	30.73%	28.63%				
Finance	32.15%	25.47%	23.46%				
Bi-Section-KMeans							
Tourism	36.42%	27.32%	29.33%				
Finance	32.77%	26.52%	24.00%				

Table 3: Comparison of results for different information measures in terms of F'

	Baseline	Jaccard	Cosine	L1	JS
Tourism	43.81%	39.06%	43.90%	41.97%	42.57%
Finance	41.03%	40.42%	38.37%	39.78%	39.95%

Table 4: Results of Smoothing

5.5 Discussion

We have shown that our FCA-based approach is a reasonable alternative to similarity-based clustering approaches, even yielding better results on our datasets with regard to the F' measure defined in Section 4. The main reason for this is that the concept hierarchies produced by FCA yield a higher recall due to the higher number of concepts, while maintaining the precision at the same time. Furthermore, we have shown that the conditional probability performs reasonably well as information measure compared to other more elaborate measures such as the ones used by (Hindle, 1990) or (Resnik, 1997). Unfortunately, applying a smoothing method based on clustering mutually similar terms does not improve the quality of the automatically learned concept hierarchies. Table 5 highlights the fact that every approach has its own benefits and drawbacks. The main benefit of using FCA is on the one hand that on our datasets it performed better than the other algorithms thus producing better concept hierarchies On the other hand, it does not only generate clusters formal concepts to be more specific - but it also provides an intensional description for these clusters thus contributing to better understanding by the ontology engineer (compare Figure 1 (left)). This is in contrast to the similarity-based methods, which do not provide the same level of traceability due to the fact that it is the numerical value of the similarity between two high-dimensional vectors which drives the clustering process and which thus remains opaque to the engineer. The agglomerative and divisive approach are different in this respect as the agglomerative paradigm the initial merges of small-size clusters correspond to high degrees of similarity and are thus more understandable, while in the divisive paradigm the splitting of clusters aims at minimizing the overall cluster variance thus being harder to trace.

A clear disadvantage of FCA is that the size of the lattice can get exponential in the size of the context in the worst case thus resulting in an exponential time complexity — compared to $O(n^2 \log n)$ and $O(n^2)$ for agglomerative clustering and Bi-Section-KMeans, respectively. Figure 13 shows the number of seconds over the number of attribute/object pairs it took FCA to compute the lattice of formal concepts compared to the

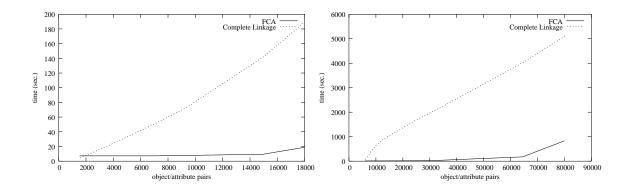


Figure 13: Comparison of the time complexities for FCA and agglomerative clustering for the tourism (left) and finance (right) domains

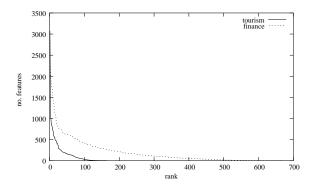


Figure 14: Distribution of Features: number of (non-zero) features over word rank

time needed by a naive $O(n^3)$ implementation of the agglomerative algorithm with complete linkage. It can be seen that FCA performs quite efficiently compared to the agglomerative clustering algorithm. This is due to the fact that the object/attribute matrix is sparsely populated. Figure 14 shows the number of attributes over the terms' rank, where the rank is a natural number indicating the position of the word in a list ordered by decreasing term frequencies. It can be appreciated that the amount of (non-zero) attributes is distributed in a Zipfian way (compare (Zipf, 1932)), i.e. a small number of objects have a lot of attributes, while a large number of them have just a few. In particular, for the tourism domain, the term with most attributes is *person* with 3077 attributes, while on average a term has approx. 178 attributes. The total number of attributes considered is 9738, so that we conclude that the object/attribute matrix contains almost 98% zero values. For the finance domain the term with highest rank is *percent* with 2870 attributes, the average being ca. 202 attributes. The total number of attributes is 21542, so that we can state that in this case more than 99% of the matrix is populated with zero-values. These figures explain why FCA performs efficiently in our experiments. Concluding, though the worst-time complexity is exponential, FCA is much more efficient than the agglomerative clustering algorithm in our setting.

6. Open Issues

It is quite clear that Formal Concept Analysis can account for polysemy by multiple inheritance. We would like to motivate this fact with an example. According to WordNet, *literature*, *architecture*, *theology*, *law* and

	Effectiveness (F')	Efficiency	Traceability	Size of
	Tourism/Finance			Hierarchies
FCA	43.81%/41.03%	$O(2^n)$	Good	Large
Agglomerative Clustering:				
Complete Linkage	36.85%/33.35%	$O(n^2 \log n)$	Fair	Small
Average Linkage	36.55%/32.92%	$O(n^2 \log n)$		
Single Linkage	38.57%/32.15%	$O(n^2)$		
Bi-Section-KMeans	36.42%/32.77%	$O(n^2)$	Weak	Small

Table 5: Trade-offs between different taxonomy construction methods

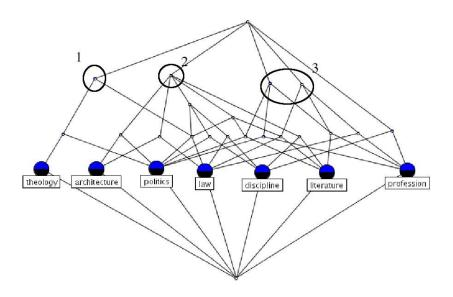


Figure 15: Example for Polysemy: professions

politics are regular polysemous denoting two different concepts, one in the sense of (scientific) discipline and one in the sense of profession (compare (Peters, 2002)). Our aim is to account for these two senses within our approach. For this purpose, we automatically constructed a lattice with FCA using the British National Corpus (BNC) for the following terms: profession, discipline, politics, law, theology, literature and architecture. The lattice in Figure 15 is the outcome. As there are too many, we omit the attributes in the intention of the formal concepts. We now briefly discuss the encircled formal concepts (from left to right). The first formal concept has in its extent: theology, politics and law. The second encircled formal concept contains: discipline, literature, architecture, politics and law and thus seems to represent the discipline sense. The last circle comprises two formal concepts with politics, literature, profession and law, literature, profession in their extents, respectively. They both together seem to represent the profession sense. Though the automatically acquired model is far from perfect it shows that it is in fact possible to account for polysemy with our approach. However, further research and experiments are needed to assess the adequacy and usefulness of our approach with respect to accounting for polysemy. Another direction of research would be to reduce the number of attributes used for Formal Concept Analysis thus yielding more concise concept hierarchies. One interesting option would be here to map the verbs appearing in the text collections to groups of semantically related verbs as found for example in (Levin, 1993). Another option would be to cluster verbs as in (Schulte im Walde, 2000) and use these clusters as attributes. Finally, a third option we see is directly taking abstract classes of verbs as found in lexical ontologies such as WordNet (Fellbaum, 1998).

7. Related Work

In this section, we discuss some work related to the automatic acquisition of taxonomies. The main paradigms for learning taxonomic relations exploited in the literature are on the one hand clustering approaches based on the distributional hypothesis (Harris, 1968) and on the other hand approaches based on matching lexicosyntactic patterns which convey a certain relation in a corpus.

One of the first works on clustering nouns was the one by (Hindle, 1990), in which nouns are grouped into classes according to the extent to which they appear in similar verb frames. In particular, he takes into account nouns appearing as subjects and objects of verbs, but does not distinguish between these syntactic positions in his similarity measure. (Pereira et al., 1993) also present a top-down clustering approach to build an unlabeled hierarchy of nouns. They present an entropy-based evaluation of their approach, but also show results on a linguistic decision task: i.e. which of two verbs v and v' is more likely to take a given noun n as object. The work of (Faure & Nedellec, 1998) is also based on the distributional hypothesis; they present an iterative bottom-up clustering approach of nouns appearing in similar contexts. In each step, they cluster the two most similar extents of some argument position of two verbs. Interestingly, this way they not only yield a concept hierarchy, but also ontologically generalized subcategorization frames for verbs. Their method is semi-automatic in that it involves users in the validation of the clusters at each step. The authors present the results of their system in terms of cluster accuracy in dependency of percentage of the corpus used. (Caraballo, 1999) also uses clustering methods to derive an unlabeled hierarchy of nouns by using data about conjunctions of nouns and appositions collected from the Wall Street Journal corpus. Interestingly, at a second step she also labels the abstract concepts of the hierarchy by considering the Hearst patterns (see below) in which the children of the concept in question appear as hyponyms. The most frequent hypernym is then chosen in order to label the concept. At a further step she also compresses the produced ontological tree by eliminating internal nodes without a label. The final ontological tree is then evaluated by presenting a random choice of clusters and the corresponding hypernym to three human judges for validation. (Bisson et al., 2000) present an interesting framework and a corresponding workbench - Mo'K - allowing users to design conceptual clustering methods to assist them in an ontology building task. In particular they use bottom-up clustering and compare different similarity/distance metrics as well as different pruning parameters.

Furthermore, there is quite a lot of work related to the use of linguistic patterns to discover certain ontological relations from text. Hearst's seminal work had the aim of discovering taxonomic relations from electronic dictionaries (Hearst, 1992). The precision of the *isa*-relations learned is 61/106 (57.55%) when measured against WordNet as gold standard. Hearst's idea has been reapplied by different researchers with either slight variations in the patterns used (Iwanska et al., 2000), in very specific domains (Ahmad et al., 2003), to acquire knowledge for anaphora resolution (Poesio et al., 2002), or to discover other kinds of semantic relations such as part-of relations (Charniak & Berland, 1999) or causation relations (Girju & Moldovan, 2002).

The approaches of Hearst and others are characterized by a (relatively) high precision in the sense that the quality of the learned relations is very high. However, these approaches suffer from a very low recall which is due to the fact that the patterns are very rare. As a possible solution to this problem, in (Cimiano et al., 2004d) Hearst patterns matched in a corpus and on the Web as well as explicit information derived from other resources and heuristics are combined yielding better results compared to considering only one source of evidence on the task of learning sub-/superconcept relations. In general, to overcome such data sparseness problems, researchers are more and more resorting to the WWW as for example in (Markert et al., 2003), where Hearst patterns are also searched in the WWW by using the Google API in order to acquire background knowledge for anaphora resolution, as well as in (Agirre et al., 2000), where related texts are crawled from the Web to enrich a given ontology. In (Cimiano et al., 2004a) a similar approach has been employed to find the best concept for an unknown instance in a given ontology.

(Velardi et al., 2001) present the OntoLearn system which discovers i) the domain concepts relevant for a certain domain, i.e. the relevant terminology, ii) named entities, iii) 'vertical' (is-a or taxonomic) relations

as well iv) as certain relations between concepts based on specific syntactic relations. In their approach a 'vertical' relation is established between a term t_1 and a term t_2 , i.e. is-a (t_1,t_2) , if the head of t_2 matches the head of t_1 and additionally the former is additionally modified in t_1 . Thus, a 'vertical' relation is for example established between the term 'international credit card' and the term 'credit card', i.e. is-a(international credit card, credit card). This approach is certainly very simple and could be complemented by the one presented in this paper.

(Sanderson & Croft, 1999) describe an interesting approach to automatically derive a hierarchy by considering the document a certain term appears in as context. In particular, they present a document-based definition of subsumption according to which a certain term t_1 is more special than a term t_2 if t_2 also appears in all the documents in which t_1 appears.

Formal Concept Analysis can be applied for many tasks within Natural Language Processing. In (Priss, 2004) for example, several possible applications of FCA in analyzing linguistic structures, lexical semantics and lexical tuning are mentioned. (Sporleder, 2002) and (Petersen, 2002) apply FCA to yield more concise lexical inheritance hierarchies with regard to morphological features such as numerus, gender etc. In (Basili et al., 1997), FCA was also applied to the task of learning subcategorization frames from corpora. However, to our knowledge it has not been applied before to the acquisition of domain concept hierarchies such as in the approach presented in this paper.

8. Conclusion

We have presented a novel approach to automatically acquire concept hierarchies from domain-specific texts. In addition, we have compared our approach with a hierarchical agglomerative clustering algorithm as well as with Bi-Section-KMeans and found that our approach produces better results on the two datasets considered. We have further examined different information measures to weight the significance of an attribute/object pair and concluded that the conditional probability works well compared to other more elaborate information measures. We have also analyzed the impact of a smoothing technique in order to cope with data sparseness and found that it doesn't improve the results of the FCA-based approach. Further, we have highlighted advantages and disadvantages of the three approaches.

Though our approach is fully automatic, it is important to mention that we do not believe in fully automatic ontology construction without any user involvement. In this sense, in the future we will explore how users can be involved in the process by presenting him/her ontological relations for validation in such way that the user feedback is kept at a minimum. On the other hand, before involving users in a semi-automatic way it is necessary to clarify how good a certain approach works per se. The research presented in this paper has had this aim. Furthermore, we have also proposed a systematic way of evaluating ontologies by comparing them to a certain human-modeled ontology. In this sense our aim has also been to establish a baseline for further research.

Acknowledgments We would like to thank all our colleagues for feedback and comments, in particular Gerd Stumme for clarifying our FCA-related questions. We would also like to thank Johanna Völker for comments on a first version of this paper. All errors are of course our own. We would also like to acknowledge the reviewers of the earlier workshops (ATEM04,FGML04) and conferences (LREC04,ECAI04) on which this work was presented for valuable comments. Philipp Cimiano is currently supported by the IST-Dot.Kom project (http://www.dot-kom.org), sponsored by the EC as part of the framework V, (grant IST-2001-34038).

References

Agirre, E., Ansa, O., Hovy, E., & Martinez, D. (2000). Enriching very large ontologies using the WWW. In *Proceedings* of the ECAI Ontology Learning Workshop.

Ahmad, K., Tariq, M., Vrusias, B., & Handy, C. (2003). Corpus-based thesaurus construction for image retrieval in specialist domains. In *Proceedings of the 25th European Conference on Advances in Information Retrieval (ECIR)*, pages 502–510.

Basili, R., Pazienza, M., & Vindigni, M. (1997). Corpus-driven unsupervised learning of verb subcategorization frames. In *Proceedings of the 5th Congress of the Italian Association for Artificial Intelligence (AI*IA97)*.

- Belohlavek, R. (2000). Similarity relations in concept lattices. Journal of Logic and Computation, 10(6):823-845.
- Bisson, G., Nedellec, C., & Canamero, L. (2000). Designing clustering methods for ontology building The Mo'K workbench. In Proceedings of the ECAI Ontology Learning Workshop, pages 13–19.
- Brewster, C., Ciravegna, F., & Wilks, Y. (2003). Background and foreground knowledge in dynamic ontology construction. In *Proceedings of the SIGIR Semantic Web Workshop*.
- Caraballo, S. (1999). Automatic construction of a hypernym-labeled noun hierarchy from text. In *Proceedings of the 37th Annual Meeting of the Association for Computational Linguistics (ACL)*, pages 120–126.
- Charniak, E. & Berland, M. (1999). Finding parts in very large corpora. In *Proceedings of the 37th Annual Meeting of the Association for Computational Linguistics*, pages 57–64.
- Chartrand, G., Kubicki, G., & Schultz, M. (1998). Graph similarity and distance in graphs. *Aequationes Mathematicae*, 55(1-2):129–145.
- Cimiano, P., Handschuh, S., & Staab, S. (2004a). Towards the self-annotating web. In *Proceedings of the 13th World Wide Web Conference*, pages 462–471.
- Cimiano, P., Hotho, A., & Staab, S. (2004b). Clustering ontologies from text. In *Proceedings of the 4th International Conference on Language Resources and Evaluation (LREC)*, pages 1721–1724.
- Cimiano, P., Hotho, A., & Staab, S. (2004c). Comparing conceptual, divisive and agglomerative clustering for learning taxonomies from text. In *Proceedings of the European Conference on Artificial Intelligence (ECAI)*, pages 435–439.
- Cimiano, P., Pivk, A., Schmidt-Thieme, L., & Staab, S. (2004d). Learning taxonomic relations from heterogeneous sources. In *Proceedings of the ECAI 2004 Ontology Learning and Population Workshop*.
- Cimiano, P., S.Staab, & Tane, J. (2003a). Automatic acquisition of taxonomies from text: FCA meets NLP. In *Proceedings of the PKDD/ECML'03 International Workshop on Adaptive Text Extraction and Mining*, pages 10–17.
- Cimiano, P., Staab, S., & Tane, J. (2003b). Deriving concept hierarchies from text by smooth formal concept analysis. In *Proceedings of the GI Workshop "Lehren Lernen Wissen Adaptivität"* (LLWA), pages 72–79.
- Day, W. & Edelsbrunner, H. (1984). Efficient algorithms for agglomerative hierarchical clustering methods. *Journal of Classification*, 1:7–24.
- Duda, R. O., Hart, P. E., & Stork, D. G. (2001). Pattern Classification. John Wiley & Sons, Inc.
- Faure, D. & Nedellec, C. (1998). A corpus-based conceptual clustering method for verb frames and ontology. In Velardi, P. (Ed.), *Proceedings of the LREC Workshop on Adapting lexical and corpus resources to sublanguages and applications*, pages 5–12.
- Fellbaum, C. (1998). WordNet, an electronic lexical database. MIT Press.
- Ganter, B. & Wille, R. (1999). Formal Concept Analysis Mathematical Foundations. Springer Verlag.
- Girju, R. & Moldovan, M. (2002). Text mining for causal relations. In *Proceedings of the FLAIRS Conference*, pages 360–364.
- Goddard, W. & Swart, H. (1996). Distance between graphs under edge operations. Discrete Mathematics, 161:121–132.
- Grefenstette, G. (1994). Explorations in Authomatic Thesaurus Construction. Kluwer.
- Harris, Z. (1968). Mathematical Structures of Language. Wiley.
- Hearst, M. (1992). Automatic acquisition of hyponyms from large text corpora. In *Proceedings of the 14th International Conference on Computational Linguistics (COLING)*, pages 539–545.
- Hindle, D. (1990). Noun classification from predicate-argument structures. In *Proceedings of the Annual Meeting of the Association for Computational Linguistics (ACL)*, pages 268–275.
- Iwanska, L., Mata, N., & Kruger, K. (2000). Fully automatic acquisition of taxonomic knowledge from large corpora of texts. In Iwanksa, L. & Shapiro, S. (Eds.), *Natural Language Processing and Knowledge Processing*, pages 335–345. MIT/AAAI Press.
- Lee, L. (1999). Measures of distributional similarity. In 37th Annual Meeting of the Association for Computational Linguistics (ACL), pages 25–32.
- Levin, B. (1993). English Verb Classes and Alternations: A Preliminary Investigation. University of Chicago Press.

- Maedche, A. & Staab, S. (2002). Measuring similarity between ontologies. In *Proceedings of the European Conference on Knowledge Acquisition and Management (EKAW)*, pages 251–263. Springer Verlag.
- Maher, P. (1993). A similarity measure for conceptual graphs. *Intelligent Systems*, 8:819–837.
- Manning, C. & Schuetze, H. (1999). Foundations of Statistical Language Processing. MIT Press.
- Markert, K., Modjeska, N., & Nissim, M. (2003). Using the web for nominal anaphora resolution. In *EACL Workshop* on the Computational Treatment of Anaphora.
- Myaeng, S. & Lopez-Lopez, A. (1992). Conceptual graph matching: A flexible algorithm and experiments. *Experimental and Theoretical Artificial Intelligence*, 4:107–126.
- Pereira, F., Tishby, N., & Lee, L. (1993). Distributional clustering of english words. In *Proceedings of the 31st Annual Meeting of the Association for Computational Linguistics (ACL)*, pages 183–190.
- Peters, W. (2002). Extraction of implicit knowledge from wordnet. In *Proceedings of Ontolex2002 Workshop on Ontologies and Lexical Knowledge Bases*.
- Petersen, W. (2002). A set-theoretical approach for the induction of inheritance hierarchies. *Electronic Notes in Theoretical Computer Science*, 51.
- Poesio, M., Ishikawa, T., im Walde, S. S., & Viera, R. (2002). Acquiring lexical knowledge for anaphora resolution. In *Proceedings of the 3rd Conference on Language Resources and Evaluation (LREC)*.
- Priss, U. (2004). Linguistic applications of formal concept analysis. In Stumme, G. & Wille, R. (Eds.), *Formal Concept Analysis State of the Art*. Springer.
- Resnik, P. (1997). Selectional preference and sense disambiguation. In *Proceedings of the ACL SIGLEX Workshop on Tagging Text with Lexical Semantics: Why, What, and How?*
- Sanderson, M. & Croft, B. (1999). Deriving concept hierarchies from text. In *Research and Development in Information Retrieval*, pages 206–213.
- Schmid, H. (2000). Lopar: Design and implementation. In *Arbeitspapiere des Sonderforschungsbereiches 340*, number 149.
- Schulte im Walde, S. (2000). Clustering verbs semantically according to their alternation behaviour. In *Proceedings of the 18th International Conference on Computational Linguistics (COLING)*, pages 747–753.
- Sporleder, C. (2002). A galois lattice based approach to lexical inheritance hierarchy learning. In *Proceedings of the ECAI 2002 Workshop on Machine Learning and Natural Language Processing for Ontology Engineering (OLT 2002)*.
- Staab, S., Braun, C., Bruder, I., Düsterhöft, A., Heuer, A., Klettke, M., Neumann, G., Prager, B., Pretzel, J., Schnurr, H.-P., Studer, R., Uszkoreit, H., & Wrenger, B. (1999). Getess searching the web exploiting german texts. In *Proceedings of the 3rd Workshop on Cooperative Information Agents*, pages 113–124. Springer Verlag.
- Steinbach, M., Karypis, G., & Kumar, V. (2000). A comparison of document clustering techniques. In KDD Workshop on Text Mining.
- Stumme, G., Ehrig, M., Handschuh, S., Hotho, A., Maedche, A., Motik, B., Oberle, D., Schmitz, C., staab, S., Stojanovic, L., Stojanovic, N., Studer, R., Sure, Y., Volz, R., & Zacharias, V. (2003). The karlsruhe view on ontologies. Technical report, University of Karlsruhe, Institute AIFB.
- Velardi, P., Fabriani, P., & Missikoff, M. (2001). Using text processing techniques to automatically enrich a domain ontology. In *Proceedings of the International Conference on Formal Ontology in Information Systems*, pages 270–284.
- Zhang, K., Statman, R., & Shasha, D. (1992). On the editing distance between unordered labeled trees. *Information Processing Letters*, 42(3):133–139.
- Zhang, K., Wang, J., & Shasha, D. (1996). On the editing distance between undirected acyclic graphs. *Int. Journal of Foundations of Computer Science*, 7(1):43–57.
- Zipf, G. (1932). Selective Studies and the Principle of Relative Frequency in Language. Cambridge.

Appendix A. Mutually Similar Terms

Jaccard	Cosine	L1 norm	Jensen-Shannon divergence
(art exhibition,thing)	(agreement,contract)	(day,time)	(group,person)
(autumn,spring)	(animal,plant)	(golf course,promenade)	
(balcony,menu)	(art exhibition, washing machine)	(group,person)	
(ballroom,theatre)	(basilica,hair dryer)		
(banquet,ship)	(boat,ship)		
(bar,pub)	(cabaret,email)		
(basilica,hair dryer)	(cheque,pension)		
(beach,swimming pool)	(city,town)		
(billiard,sauna)	(conference room,volleyball fi eld)		
(bus,car)	(golf course,promenade)		
(caravan,tree)	(group,party)		
(casino,date)	(inn,yacht)		
(cinema,fi tness studio)	(journey,meal)		
(city,town)	(kiosk,tennis court)		
(conference, seminar)	(law,view)		
(conference room,volleyball fi eld)	(library,museum)		
(cure,washing machine)	(money,thing)		
(day tour,place)	(motel,port)		
(distance,radio)	(pilgrimage,whirlpool)		
(exhibition,price list)	(sauna,swimming)		
(ferry,telephone)			
(gallery,shop)			
(golf course,promenade)			
(holiday,service)			
(journey,terrace)			
(kiosk,time interval)			
(law,presentation)			
(lounge,park)			
(motel,port)			
(nature reserve,parking lot)			
(night,tourist)			
(region, situation)			

Table 6: Mutually Similar Terms for the tourism domain

Jaccard	Cosine	L1 norm	Jensen-Shannon divergence
(action,average)	(access,advantage)	(archives,futures)	(cent,point)
(activity,downturn)	(acquisition,merger)	(assurance,telephone number)	(government,person)
(addition, liquidity)	(action,measure)	(balancing,countenance)	(month,year)
(afternoon,key)	(administration costs,treasury stock)	(cent,point)	
(agency,purchase)	(advice,assurance)	(creation,experience)	
(agreement,push)	(allocation,length)	(government,person)	
(alliance,project team)	(amount,total)	(loss,profit)	
(allocation, success)	(analysis,component)	(month,year)	
(analysis,negotiation)	(area,region)		
(animal,basis)	(arrangement,regime)		
(anomaly,regression)	(assembly,chamber)		
(archives,futures)	(assessment,receipt)		
(area,profi tability)	(backer,gamble)		
(argument,dismantling)	(balancing,matrix)		
(arrangement,capital market)	(bank,company)		
(arranger,update)	(barometer,market price)		
(assembly,price decline)	(bid,offer)		
(assurance,telephone number)	(bond,stock)		
(automobile,oil)	(bonus share,cassette)		
(backer,trade partner)	(boom,turnaround)		
(balance sheet,person)	(bull market,tool)		
(balancing,countenance)	(business deal,graph)		
(behaviour,business partnership)	(buy,stop)		1
(bike,moment)	(capital stock,profit distribution)		1
(billing,grade)	(caravan,software company)		ĺ
(board,spectrum)	(cent,point)		1
(board chairman,statement)	(change,increase)		ĺ
(bonus,nationality)	(commission,committee)		1
(bonus share,cassette)	(company profi le,intangible)		
(branch offi ce,size)	(complaint,request)		
(broker,competition)	(controller,designer)		
(budget,regulation)	(copper,share index)		
(builder,devices)	(copy,push)		
(building,vehicle)	(credit,loan)		
(business volume,outlook)	(credit agreement,credit line)		
(business year,quota)	(currency,dollar)		
(capital,material costs)	(decision,plan)		
(capital increase,stock split)	(detail,test)		
(capital stock,profit distribution)	(diagram,support)		
(caravan,seminar)	(dimension,surcharge)		
(cent,point)	(discussion,negotiation)		
(chance,hope)	(diversifi cation,milestone)		
(change,subsidiary)	(do,email)		
(charge,suspicion)	(document,letter)		
(chip,woman)	(effect,impact)		
(circle,direction)	(equity fund,origin)		
(clock,ratio)	(evaluation,examination)		
(code,insurance company)	(example,hint)		
(comment,foundation)	(first,meter)		ĺ
(commission,expansion)	(forecast, stock market activity)		1
(community radius)	(function,profi le)		1
(community,radius)	(gesture,input) (guarantee,solution)		1
(company profi le,intangible) (compensation,participation)	(guarantee,solution) (half,quarter)		1
			1
(complaint, petition)	(increment,rearrangement)		ĺ
(computer,cooperation) (conference,height)	(information,trading company) (insurance,percentage)		ĺ
(conference,height) (confi dentiality,dollar)			1
	(interest rate,tariff)		1
(consultant,survey)	(man,woman)		ĺ
(contact,hint)	(maximum, supervision)		1
(contract,copyright)	(meeting,talk)		ĺ
(control,data center)	(merchant,perspective)		1
(conversation,output)	(month,week)		ĺ
(copper,replacement) (corporation,liabilities)	(press conference,seminar) (price,rate)		ĺ
(cost,equity capital)	(productivity,traffi c)		ĺ
			1
(course,step)	(profit,volume)		ĺ
(court,district court)	(share price,stock market)		1
(credit,disbursement)	(stock broker,theory)		ĺ
(credit agreement,overview)			ĺ
(currency,faith)			1
(curve,graph)			ĺ
(decision,maximum)			1
(defi cit,negative)			1
(diagram, support) (difference, elimination)			1
		Ī	i

Table 7: Mutually Similar Terms for the finance domain

Jaccard	Cosine	L1 norm	Jensen-Shannon divergence
	Cosine	LI HOIH	Jensen-Snannon divergence
(disability insurance,pension) (discrimination,union)			
(diversifi cation,request)			
(do,email)			
(effect,help)			
(employer,insurance)			
(energy,test)			
(equity fund,origin)			
(evening,purpose)			
(event,manager)			
(examination,registration)			
(example,source)			
(exchange,volume)			
(exchange risk,interest rate)			
(experience,questionnaire)			
(expertise,period)			
(faculty,sales contract)			
(fair,product)			
(fbp,type)			
(forecast,stock market activity)			
(fusion,profit zone)			
(gamble,thing)			
(good,service)			
(good,service) (government bond,life insurance)			
(happiness, question)			
(hold,shareholder)			
(hour,pay)			
(house,model)			
(idea,solution)			
(impact,matter)			
(improvement, situation)			
(index,wholesale)			
(information,trading company)			
(initiation,middle)			
(input,traffi c)			
(institute,organization)			
(investment,productivity)			
(knowledge,tradition)			
(label,title)			
(letter,reception)			
(level,video)			
(license,reward)			
(loan,project)			
(location,process)			
(loss,profi t)			
(man,trainee)			
(margin,software company)			
(market,warranty)			
(market access,name)			
(matrix,newspaper)			
(meeting,oscillation)			
(meter,share)			
(method,technology)			
(milestone,state)			
(month,year)			
(mouse,option)			
(multiplication,transfer)			
(noon,press conference)			
(occasion,talk)			
(opinion,rivalry)			
(personnel,resource)			
(picture,surcharge)			
(plane,tool)			
(police,punishment)			
(profession,writer)			
(property,qualification)			
(provision,revenue)			
(requirement,rule)			
(risk,trust)			
(sales revenue,validity)			
(savings bank,time)			
(segment,series)			
(show,team)			
(speech,winter)			
(stock broker,theory)			
(supplier,train)			
(tariff,treasury stock)			
(weekend,wisdom)			

Table 8: Mutually Similar Terms for the finance domain (Cont'd)