Subgroup and Community Analytics

Martin Atzmueller

University of Kassel, Research Center for Information System Design Ubiquitous Data Mining Team, Chair for Knowledge and Data Engineering

Computational Social Science Winter Symposium (CSSWS) 2015, Köln – 2015-12-01

Ubiquitous & Social Data





Exploratory Analysis → Patterns

- Different perspectives
 - Hypothesis generating
 - Visualization & Analytics
 - Semi-automatic & Interactive
 - Detect local models
- Approaches & methods
 - Local exceptionality detection
 - Subgroup discovery
 - Description-oriented community detection

[Atzmueller & Puppe 2005, Atzmueller & Lemmerich 2012, Atzmueller et al. 2012, Atzmueller et al. 2015, Atzmueller 2015]



Pattern

Merriam Webster: "A repeated form or design especially that is used to decorate something"

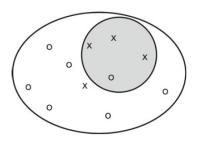


- Oxford: "An arrangement or design regularly found in comparable objects"
- Pattern in data mining [Bringmann et al. 2011]
 - Captures regularity in the data
 - Describes part of the data

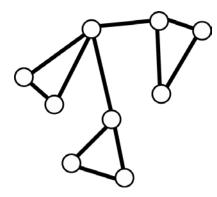
Attributed Graphs

Additional information (on nodes, edges)
 E.g., "knowledge graph"

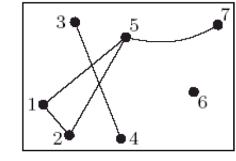




- Motivation
- Subgroups & SNA
- Subgroup Discovery
- Community Detection
- ... on Attributed Graphs
- Tools & Software Packages
- Conclusions: Summary & Outlook



Terminology Network → Graphs



- Set of atomic entities (actors)
 nodes, vertices
- Set of links/edges between nodes ("ties")
- Edges model pairwise relationships
- Edges: Directed or undirected
- Social network [Wassermann & Faust 1994]
 - Social structure capturing actor relations
 - Actors, links given by dyadic ties between actors (friendship, kinship, organizational position, ...)
 Set of nodes and edges
 - Abstract object independent of representation

Variables [Wassermann & Faust 1994]

Structural

- Measure ties between actors (→ links)
- Specific relation
- Make up **connections** in graph/network
- Compositional
 - Measure actor attributes
 - ∎ Age
 - Gender
 - Ethnicity
 - Affiliation
 - **...**
 - Describe actors

Attributed Graphs

- Graph: edge attributes and/or node attributes
 Structure: ties/links (of respective relations)
- Attributes additional information
 - Actor attributes (node labels)
 - Link attributes (information about connections)
 - Attribute vectors for actors and/or links
 - ... can be mapped from/to each other
- Integration of heterogenous data (networks + vectors)
- Enables simultaneous analysis of relational + attribute data

Subgroups & Cohesive subgroups

- Subgroup [Wasserman & Faust 1994]
 - Subset of actors (and all their ties)
- Define subgroups using specific criteria (homogeneity among members)
 - Compositional actor attributes
 - Structural using tie structures
- Subgroup discovery → actor attributes
- \blacksquare ... attributed graph \rightarrow can combine both

Cohesive Subgroups [Wasserman & Faust 1994]

- Components: Simple, detect "isolated" island
- Based on (complete) mutuality
 - Cliques
 - n-Cliques
 - Quasi-cliques
- Based on nodal degree
 - K-plex
 - K-core

Compositional Subgroups

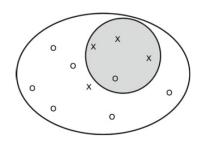
- Detect subgroups according to specific compositional criteria
 - Focus on actor attributes
 - Describe actor subset using attributes
- Often hypothesis-driven approaches: Test specific attribute combinations
- In contrast: Subgroup discovery [Atzmueller 2015]
 - Hypothesis-generating approach
 - Exploratory data mining method
 - Local pattern detection

Agenda

- Motivation
- Subgroups & SNA

Subgroup Discovery

- Community Detection
- ... on Attributed Graphs
- Tools & Software Packages
- Conclusions: Summary & Outlook



Subgroup Discovery [Kloesgen 1996, Wrobel 1997]

Task:

"Find descriptions of subsets in the data, that differ significantly for the total population with respect to a target concept.

- Examples:
 - "45% of all men aged between 35 and 45 have a high income in contrast to only 20% in total."
 - "66% all all woman aged between 50 and 60 have a high centrality value in the corporate network"
- Descriptive patterns for subgroup
 - Gender= Female \land Age = [50; 60] → Centrality = high
 - {flickr, delicious}, {library, android}, {php, web} → Centrality = high

Subgroup Discovery

- Given INPUT:
 - Data as set of cases (records) in tabular form
 - Target concept (e.g. ,,high centrality")
 - Quality function (interesting measure)
- OUTPUT Result: Set of the best *k* **Subgroups**:
 - Description, e.g., sex=female \land age= 50-60
 - ➔ Conjunction of selectors
 - Size *n*, e.g., in 180 of 1000 cases
 - Deviation

(p = 60% in the subgroup vs. $p_0=10\%$ in all cases)

→"Quality" of the subgroup: weight size and deviation

Subgroup Quality Functions [Atzmueller 2015]

Consider size and deviation in the target concept

a: weight size against deviation (parameter)

$$n^a \cdot (p - p_0)$$

*n:*Size of subgroup (number of cases)

p: share of cases with *target* = *true* in the subgroup p_0 : share of cases with *target* = *true* in the total population

- Weighted Relative Accuracy (a = 1)
- Simple Binomial (a = 0.5)
- Added Value (a = o)
- Continous: Mean value (m, m_o) of target variable

$$q_{CWRACC} = \frac{n}{N} \cdot (m - m_0), \quad q_{CPS} = n \cdot (m - m_0)$$

Example: Binary target

	Income	Sex	Age	Education level	Married	Has Chidren
⇒	High	М	>50	High	Y	Y
⇒	High	М	>50	Medium	Y	Y
=	High	F	40-50	Medium	Y	Y
-	High	М	40-50	Low	Ν	Y
=	Medium	М	30-40	Medium	Y	Y
-	Medium	М	>50	High	Y	Ν
=	Low	М	<30	High	Y	Ν
-	Medium	F	<30	Medium	Y	Ν
-	Low	F	40-50	Low	Y	Ν
	Low	М	40-50	Medium	Ν	Ν
	Medium	F	>50	Medium	Ν	Ν
	Low	F	<30	Low	Ν	Ν
	Low	F	30-40	Medium	Ν	Ν
	Low	F	40-50	Low	Ν	Ν
-	Low	М	<30	Low	Ν	Ν
	Medium	F	30-40	Medium	Ν	Ν

Target concept: ,Income' = ,high' Quality function: $q = n/N * (p - p_0)$ N = 16 ; $p_0 = 0.25$

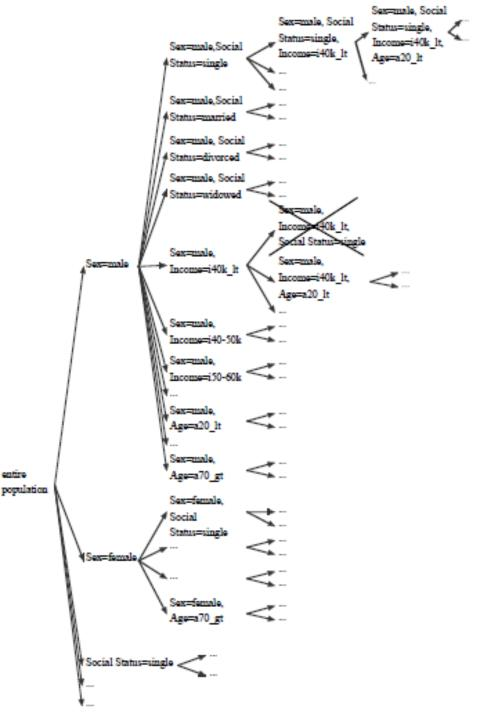
(n: size of subgroup; N size of total population; p target share in subgroup; p_0 : target share in total population)

SG 1: ,Sex' = ,M'∧ Age = , < 30' n = 2; p = 0 → q = - 0.03125

SG 3: ,HasChildren' = ,Y' n = 5; p = 0.8 → q = 0.172...

Efficient Search

- Heuristic: Beam Search
- Exhaustive Approaches:
 - Basic idea: Efficient data structures + pruning
 - SD-Map based on FP-Growth [Atzmueller & Puppe 2006]
 - SD-Map* Utilizing optimistic estimates (branch & bound) Atzmueller & Lemmerich 2009]

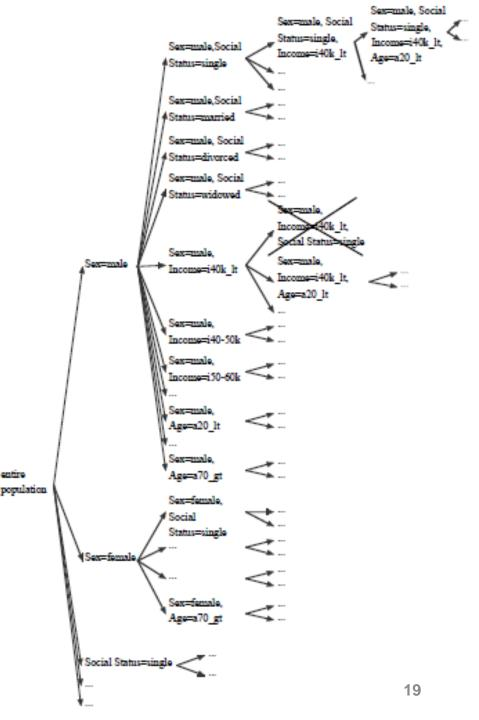


ontine

Pruning

- Optimistic Estimate Pruning – Branch & Bound
- Optimistic Estimate: Upper bound for the quality of a pattern and all its specializations → Top-K Pruning
- Remove path starting at current pattern, if optimistic estimate for current pattern (and all its specializations) is below quality of worst result of top-k results

entire



Extensions

- Numeric features
- More complex target concepts
 - Exceptional Model Mining (EMM) [Duivestein et al. 2015, Atzmueller 2015]
- Massive datasets (Big Data)
 - Distributed Algorithms
 - Sampling
- Non tabular data
 - Text
 - Sequences
 - Networks/Graphs (> community detection)

VIKAMINE

 VIKAMINE [Atzmueller & Lemmerich 2012]
 Open-source tools for pattern mining and subgroup analytics

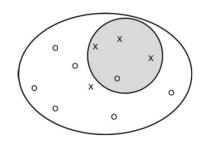
www.vikamine.org

■ R package: Algorithms of VIKAMINE

www.rsubgroup.org

Agenda

- Motivation
- Subgroups & SNA
- Subgroup Discovery
- Community Detection
- ... on Attributed Graphs
- Tools & Software Packages
- Conclusions: Summary & Outlook

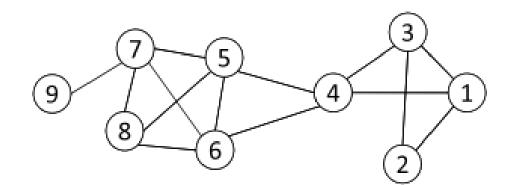


Cohesive Subgroups

- Identify cohesive subgroups of actors
- Cohesive subgroup
 - (Wassermann & Faust, p. 249):
 - Subsets of actors
 - Relatively strong, direct, intense, frequent or positive ties
- Social cohesion primary criterion based on internal ties
- Extension: Social structure
 - (→ communities!)

Subgroups – Local Definitions

- [Wasserman & Faust 1994]
- Clique: Subset of nodes of a graph, such that all nodes are adjacent to each other
 - Triangles
 - Clique detection in graphs NP-Complete
 - Definition:
 - Usually too conservative/strict
 - Usually not found in sparse networks
 - May not reflect real social groups

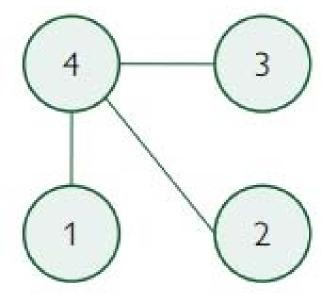


Extension – K-Clique

■ K-Clique:

- Maximal subgroup, where
- Iargest geodesic distance between any pair of nodes is not greater than k
- 1-Clique is a clique

[Wasserman & Faust 1994]



2-Clique: Subgraph, where all pairs of actors are connected with a path not longer than 2

Extension – Quasi-Clique

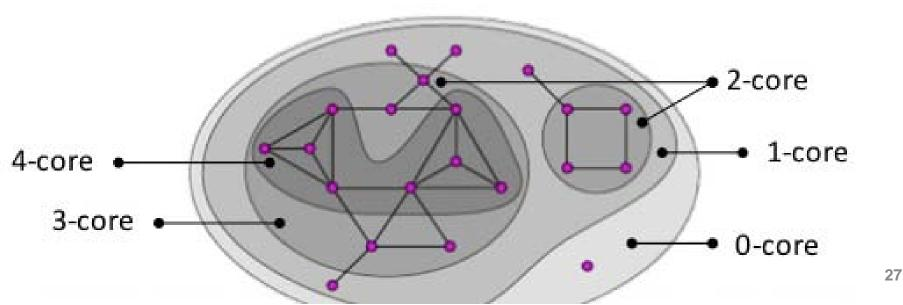
- Generalize clique to dense subgraph
- Different definitions (degree, density)
- Subset of nodes is quasi-clique, if
 - Nodal degree: every node in induced subgraph is adjacent to at least γ (n 1) other nodes in the subgraph
 - Edge density: Number of edges in subgraph is at least $\lambda n(n 1)/2$

(with *n* : number of nodes in subgraph)

K-Core

[Wasserman & Faust 1994]

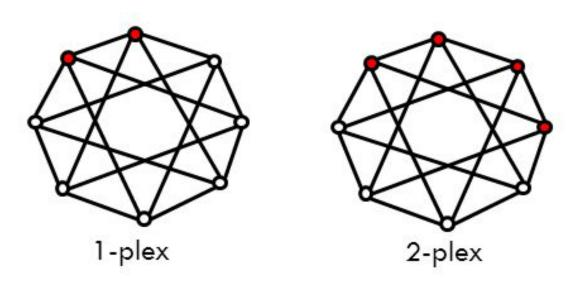
- Maximal subgraph
- Each node has at least degree k
- Hierarchy of cores
 - Iteratively, eliminate lower-order cores
 - Until: Relatively dense subgroups remain



K-Plex

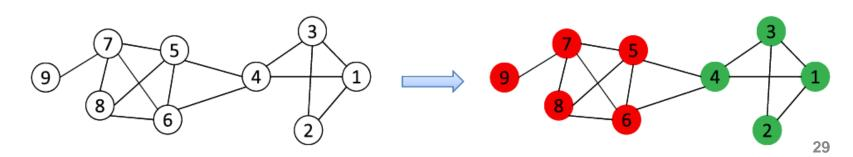
[Wasserman & Faust 1994]

- Maximal subgraph
- No more than k direct connections are missing between pairs of actors

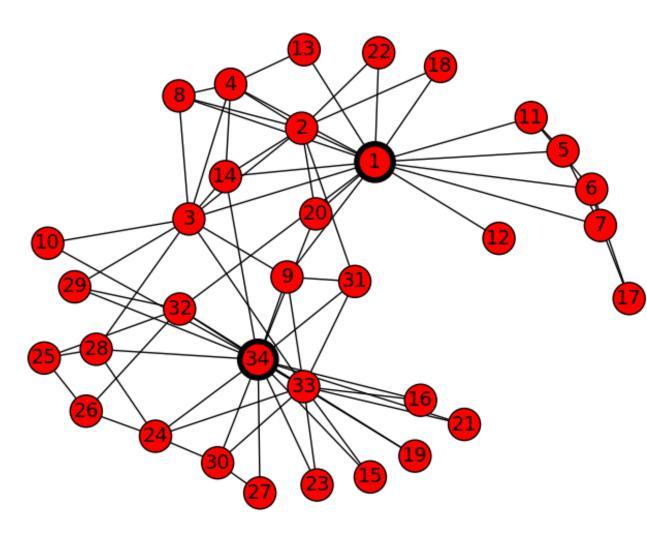


Communities

- Cohesive subgroups structure within group
- Basic idea of communities
 - Tightly-knit groups
 - Consider both internal and external ties in network
 - In general:
 - High number of internal ties (high density within)
 - Low number of external ties (lower density between)



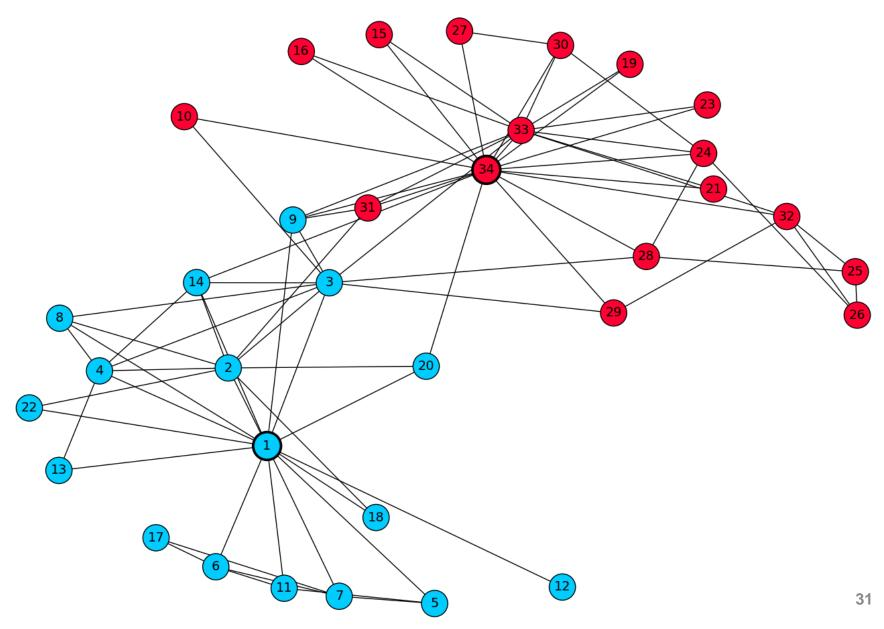
Zachary's Karate Club



[Zachary, 1977]

- Members of university karate club
- Conflict between club president (34) and karate instructor (1)
- Result: Splitup of the network according to friendship ties

Karate Club – 2 Factions



Finding Communities

- Given a network/graph, find "modules"
 Single network [Newman 2002]
 Multiplex networks [Bothorel 2015]
- Community structures [Fortunato 2010]
 - Graph Clustering → disjoint communities
 - Hierarchical organization [Lancichinetti 2009]
 - Overlapping communities [Xie et al. 2013]
- Questions:
 - What is "a community"?
 - What are "good" communities?
 - How do we evaluate these?

Community: Definition & Properties

- No universally accepted definition
- Informally:
 - Intuition: Densely connected group of nodes
 - Subset of nodes such that there are more edges inside the community than edges linking the nodes with the rest of the graph
- Intra Cluster Density
- Inter Cluster Density

Connectedness

 $\delta_{int}(\mathcal{C}) = rac{\# ext{ internal edges of } \mathcal{C}}{n_c(n_c-1)/2}$

 $\delta_{ext}(\mathcal{C}) = rac{\# ext{ inter-cluster edges of } \mathcal{C}}{n_c(n-n_c)}$

Global View

- Communities can also be defined with respect to the whole graph
- Graph has community structure, if it is different from random graph
- Random graph: Not expected to have community structure
 - Here: Any two vertices have the same probability to be adjacent
 - Define null model; use it for investigating if we can observe community structure in a graph
- Evidence networks relative community comparison [Mitzlaff et al. 2011, Mitzlaff et al. 2013]

Community Evaluation Measures

Modularity [Newman 2006] $MOD(S) = \frac{1}{2m} \sum_{i,j} (A_{i,j} - \frac{d(i)d(j)}{2m}) \delta(C_i, C_j)$ Compares the number of edges within a community with the expected such number in a corresponding null model

$$MODL(C) = \frac{1}{2m} \sum_{i \in C, j \in C} \left(A_{i,j} - \frac{d(i)d(j)}{2m} \right)$$

• Conductance [Kannan et al. 2004] $CON(C) = \frac{\overline{m}_C}{2m_C + \overline{m}_C}$ Compares the number of edges within a community and the number of edges leaving the community $COIN(C) = 1 - CON(C) = \frac{2m_C}{\sum_{u \in C} d(u)}$ 35

Community Evaluation Measures

■ Inverse Average Out-Degree Fraction (IAODF) [Leskovec et al. 2010] IAODF(C) := $1 - \frac{1}{n_C} \sum_{u \in C} \frac{\bar{d}_C(u)}{d(u)}$

compares the number of inter-edges to the number of all edges of a community, and averages this for the whole community by considering the fraction for each individual node

■ Segregation Index (SIDX) [Freeman 1978] SIDX(C) = $\frac{E(\bar{m}_C) - \bar{m}_C}{E(\bar{m}_C)} = 1 - \frac{\bar{m}_C n(n-1)}{2mn_C(n-n_C)}$

compares the number of expected interedges to the number of observed inter-edges, normalized by the expectation

Community Criteria

[Tang & Liu 2010]

- Several possible community criteria
 - Node-Centric Community: Each node in a group satisfies certain properties, e.g., reachability, clique-based
 - Group-Centric Community: Consider the connections within a group as a whole. Group has to satisfy certain properties, e.g., minimal density, Quasi-clique ...
 - Network-Centric Community: Partition the whole network into several disjoint sets, e.g., graph clustering, modularity maximization
 - Hierarchy-Centric Community: Construct a hierarchical structure of communities
 - Descriptive Community Detection: Identifies communities and description at the same time
 Especially for exploratory community detection

Clique Percolation Method (CPM) [Palla et al. 2005]

- Clique is a very strict definition, unstable
- Normally use cliques as a core or a seed to find larger communities
- CPM: Detect overlapping communities

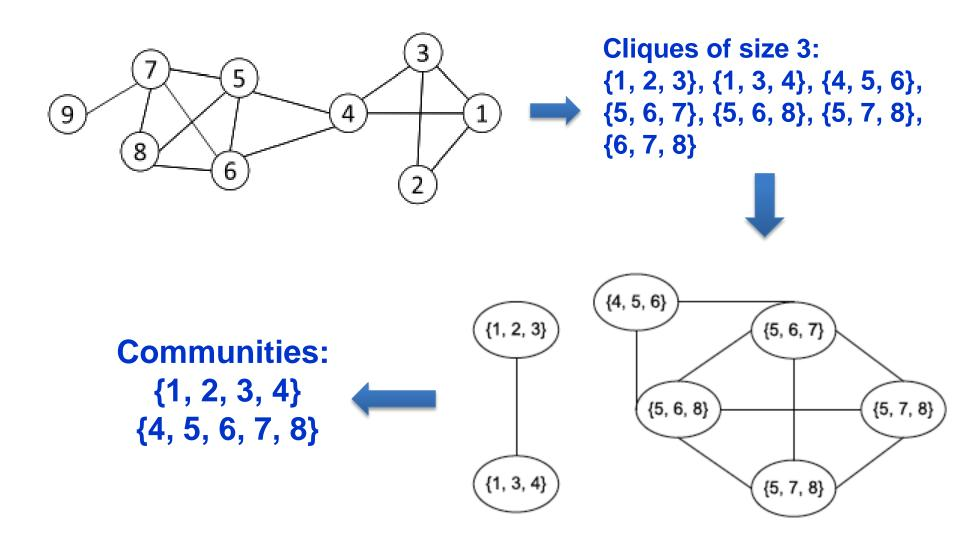
■ Input

■ A parameter k, and a network

Procedure

- Find out all cliques of size k in a given network
- Construct a clique graph. Two cliques are adjacent if they share k-1 nodes
- Each connected component in the clique graph forms a community

CPM Example

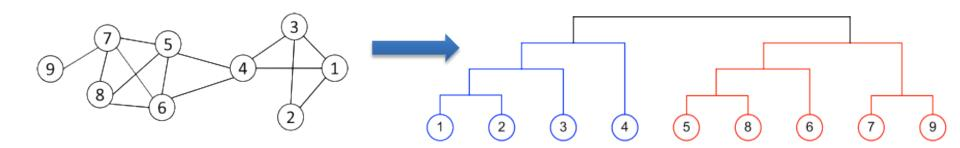


Network-Centric Community Detection [Tang & Liu 2010]

- Network-centric criterion needs to consider the connections within a network globally
- Goal: partition nodes of a network into disjoint sets
- Approaches:
 - Clustering based on vertex similarity[Zhou et al. 2009]
 - Latent space models [Raftery et al. 2002]
 - Block model approximation [Karrer & Newman 2011]
 - Spectral clustering [Ma & Gao 2011]
 - Modularity maximization [Newman 2006]

Agglomerative Hierarchical Clustering [Clauset et al. 2004]

- Initialize each node as a community
- Merge communities successively into larger communities following a certain criterion
 - E.g., based on modularity increase



Divisive Hierarchical Clustering [Girvan & Newman 2002]

- Divisive clustering
 - Partition nodes into several sets
 - Each set is further divided into smaller ones
 - Network-centric partition can be applied for the partition
- One particular example: recursively remove the "weakest" tie
 - Find the edge with the least strength
 - Remove the edge and update the corresponding strength of each edge
- Recursively apply the above two steps until a network is discomposed into desired number of connected components.
- Each component forms a community

Motivation

Subgroups & SNA

Subgroup Discovery

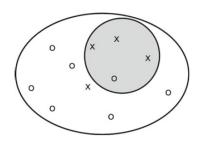
Community Detection

■ ... on Attributed Graphs

■ Tools & Software Packages

■ Conclusions: Summary & Outlook

Agenda



Combining Structure and Attributes

Data sources

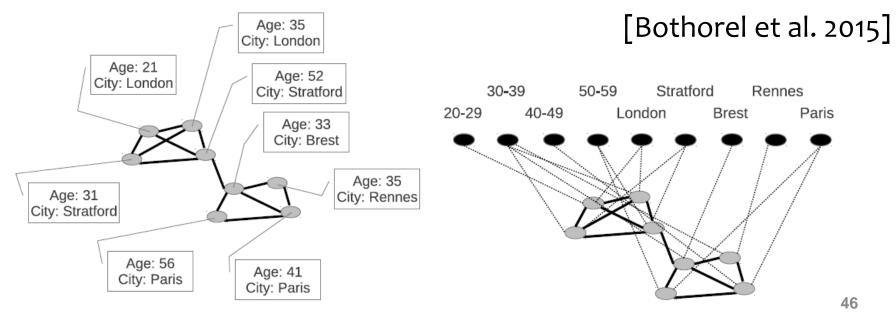
- Structural variables (ties, links)
- Compositional variables
 - Actor attributes
 - Represented as attribute vectors
- Edge attributes
 - Each edge has an assigned label
 - Multiplex graphs
 - → Multiple edges (labels) between nodes

Communities/Edge-Attributed Graphs

- Clustering edge-attributed graphs
 - Reduce/flatten to weighted graph [Bothorel et al. 2015]
 - Derive weights according to number of graphs where nodes are directly connected [Berlingerio et al. 2011]
 - Standard graph clustering approaches can then be directly applied
 - Frequent-itemset based [Berlingerio et al. 2013]
 - Subspace-oriented [Boden et al. 2012]

Node-Attributed Graphs

- Non-uniform terminology
 - Social-attribute network
 - Attribute augmented graph
 - Feature-vector graph, vertex-labeled graph
 - Attributed graph
 - ••••
- Different representations



Community Detection – Attribute Extensions

- Utilize structural + attribute information
- Different roles of a description
 - Methods aiding community detection using attribute information
 - "Dense structures" connectivity
 - But no "perfect" attribute homogeneity (purity)
 - Methods generating explicit descriptions, i.e., descriptive community patterns
 - "Dense structures" connectivity
 - ■Concrete descriptions, e.g., conjunctive logical formula

Attributes for Aiding Community Detection

- Weight modification (edges) according to nodal attributes [Ge et al. 2008, Dang & Viennet 2012, Ruan et al. 2013, Zhou et al. 2009, Steinhaeuser & Chawla 2008]
 - Abstraction into similarities between nodes
 - → Edge weights
 - → Apply standard community detection algorithm,
 - Specifically, distance-based community detection methods
- Entropy-oriented methods [Psorakis et al. 2011, Smith et al. 2014, Cruz et al. 2011]
- Model-based approaches [Xu et al. 2012, Yang et al. 2013, Akoglu et al. 2012]

Weight modification [Steinhaeuser & Chawla 2008]

Use attribute-based distance measure

```
1: for each node i = 1...n do
2:
      for each node j = 1...neighbors(i) do
3:
         w(i, j) = 0
4:
         for each node attribute a do
5:
            if a is nominal and i.a = j.a then
6:
               w(i,j) = w(i,j) + 1
            else if a is continuous then
7:
8:
               w(i, j) = w(i, j) + 1 - \alpha |i.a - j.a|
9:
            end if
         end for
10:
11:
      end for
12: end for
```

- Community detection: Group nodes according to threshold t, i.e., given $t \in (0, 1)$ place any pair of nodes whose edge weight exceeds the threshold into the same community
- Evaluate final partitioning using Modularity

Entropy Minimization

- [Cruz et al. 2011]
- For a partition, optimize entropy using

Monte-Carlo

Integrate
 entropy step
 into Modularity
 optimization
 algorithm
 [Blondel et al. 2008]

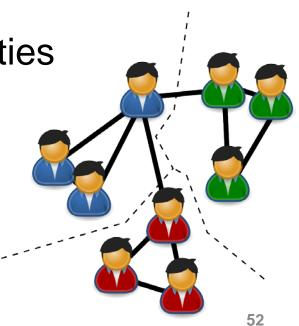
Require: C, imax, $PoV_{F_{V}^{*}}$ 1: $H_0 \leftarrow \mathcal{H}_c^0$ 2: $i \leftarrow 0$ 3: while *i* < *imax* and More possible changes do 4: $i \leftarrow i + 1$ 5: $A \leftarrow$ random cluster from C6: $x \leftarrow random node : x \in A$ 7: A(x, -)8: $B \leftarrow \text{random cluster from } \mathcal{C} \setminus \{\mathcal{D}_A \cup A\}$ 9: B(x, +)10: $H_i \leftarrow \mathcal{H}_c^i$ 11: **if** $H_i \ge H_{i-1}$ then 12: B(x, -)13: A(x, +)end if 14: 15: end while 16: **return** $C_{\mathcal{H}}$ {A new partition with a reduced entropy}

Model-based/MDL

- In general: Model edge & attribute values using mixtures of probability distributions
- Use MDL to select clusters w.r.t. attribute value similarity & connectivity similarity
 - Data compression of connectivity [Akoglu et al. 2013]
 & attribute matrices (PICS algorithm)
 - \blacksquare Lossless compression \rightarrow MDL cost-function
 - Resulting node groups
 - Homogeneous both in node & attribute matrix
 - Nodes similar connectivity & high attribute coherence

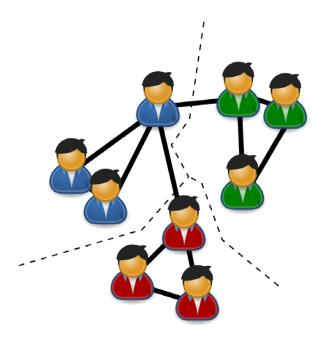
Descriptive Community Patterns

- Community mining scenario
 - Discover "densely connected groups of nodes"
 - Communities should have explicit description
 - Community (evaluation) space: network/graph
- Goal:
 - Often: Discover top-k communities
 - Maximize some community quality function



Examples: Community Patterns

- Social tagging system:
 - ■{work, flickr, delicious}
 - {business, production, sales}
 - {php, web, internet}, {innovation, business, forschung}
 - {work, flickr, delicious}, {library, android, emulation}, {php, web, internet}



Finding Explicit Descriptions

- Cluster transformed node-attribute similarity graph & extract pure clusters
- Mine frequent itemsets (binary attributes)
 & analyze communities [Adnan et al. 2009]
- Combine dense subgraph mining + subspace clustering [Moser et al. 2009,Günnemann et al. 2013]
- Apply correlated pattern mining [Silva et al. 2012]
- Interleave community detection & redescription mining
 [Pool et al. 2014]
- Adapt subgroup discovery (for pattern mining) for community detection

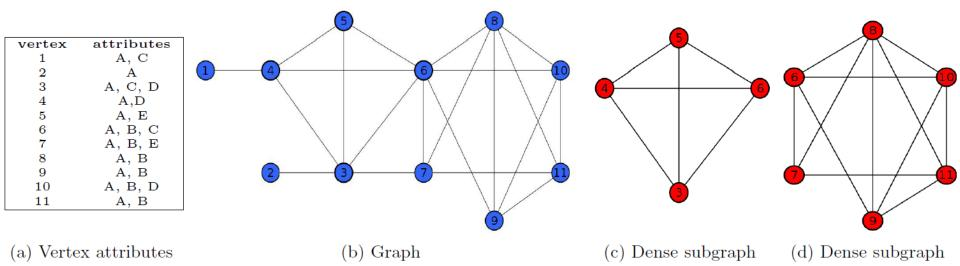
[Atzmueller & Mitzlaff 2011, Atzmueller et al. 2015]

Subspace-Clustering & Dense Subgraphs [Günnemann et al. 2011]

- Twofold cluster O: Combine subspace-clustering & dense subgraph mining (GAMer algorithm)
 - O fulfills subspace property (maximal distance threshold w.r.t. node attribute values in O) with minimal number of dimensions
 - O fulfills quasi-clique property, according to nodaldegree and threshold γ
 - Induced subgraph of O is connected, and fulfills minimal size threshold
- Quality function: Density · Size · #Dimensions
- Pruning using subspace & quasi-clique properties
- Includes Redundancy-optimization step (Overlapping communities)

Correlated Pattern Mining [Silva et al. 2011]

- Structural correlation pattern mining (SCPM)
 - Correlation between node attribute set and dense subgraph, induced by the attribute set
 - Quality measure: Comparison against null model
 - Size of the pattern
 - Cohesion of the pattern (density of quasi-clique)
 - Compare against expected structural correlation of attribute set (in random graph)



Algorithm 2 SCPM Algorithm

Require: $\mathcal{G}, \sigma_{min}, \gamma_{min}, min_size, \epsilon_{min}, \delta_{min}, k$ Ensure: \mathcal{P} 1: $\mathcal{P} \leftarrow \emptyset$ 2: $\mathcal{T} \leftarrow \emptyset$ 3: $\mathcal{I} \leftarrow frequent \ attributes \ from \mathcal{G}$ 4: for all $S \in \mathcal{I}$ do 5: $\epsilon \leftarrow structural \ correlation \ of \ S$ 6: if $\epsilon \geq \epsilon_{min}$ AND $\epsilon/\epsilon_{exp}(S) \geq \delta_{min}$ then 7: 8: $\mathcal{Q} \leftarrow top \text{-}k \text{ patterns from } \mathcal{G}(S)$ for all $q \in \mathcal{Q}$ do 9: $\mathcal{P} \leftarrow \mathcal{P} \cup (S,q)$ 10:end for 11: end if 12:if $\epsilon.\sigma(S) \geq \epsilon_{min}.\sigma_{min}$ AND $\epsilon.\sigma(S) \geq \delta_{min}.\epsilon_{exp}(\sigma_{min}).\sigma_{min}$ then 13: $\mathcal{T} \leftarrow \mathcal{T} \cup S$ 14: end if 15: end for 16: $\mathcal{P} \leftarrow \mathcal{P} \cup enumerate-patterns(\mathcal{T}, \mathcal{G}, \sigma_{min}, \gamma_{min}, min_size, \epsilon_{min},$ δ_{min}, k

Thresholds: min. support (size), structural correlation, expected structural correlation

Description-driven Community Detection [Pool et al. 2014]

- Find communities with concise descriptions (e.g., given by tags)
- Focus: Overlapping, diverse, descriptive communities
- Language: Disjunctions of conjunctive expressions
- Two-stage approach
 - Greedy hill-climbing step: Generate candidates for communities
 - Redescription generation: Induce description for each community, and reshape if necessary
- Heuristic approach, due to large search space

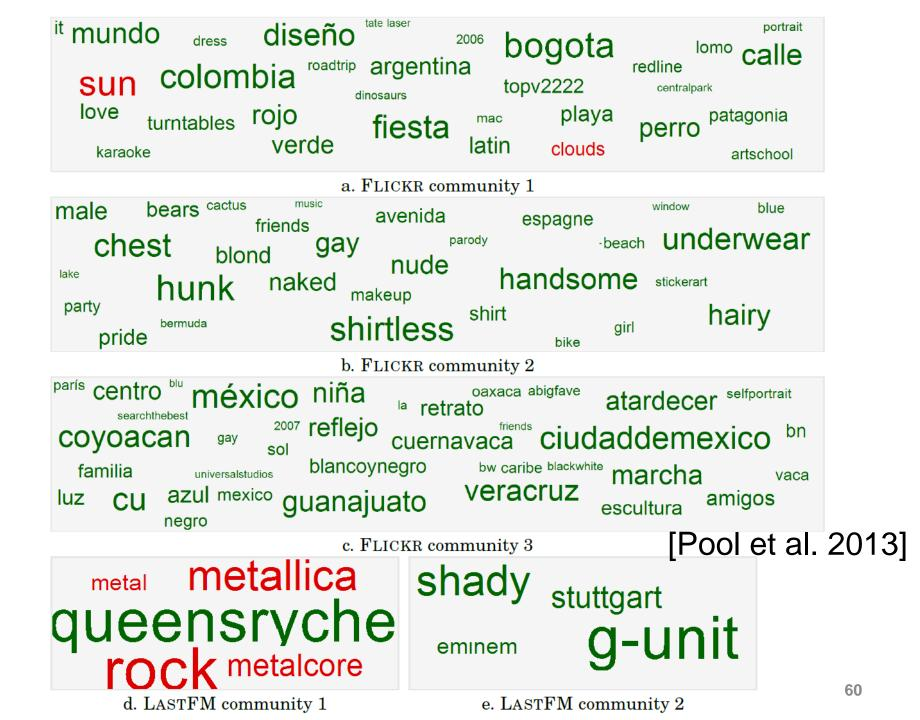
ALGORITHM 1: DCM

Input: Attributed graph *G*, parameters *k* and η , and a set of candidate communities *C*. **Output:** An approximation of Q, the top-*k* communities.

- 1. $\bar{\mathcal{Q}} \leftarrow \emptyset$
- 2. for all $C \in \mathcal{C}$ do
- 3. while *C* changes do
- 4. $C \leftarrow \text{MAXIMIZE}_COMMUNITY}_SCORE(C)$
- 5. $C \leftarrow \text{FIND}_{\text{CONCISE}}\text{QUERY}(C)$
- 6. end while
- 7. $\mathcal{Q} \leftarrow \mathcal{Q} \cup Q(C)$
- 8. end for
- 9. $\mathcal{Q} \leftarrow \text{Select_Diverse_Top_K}(\mathcal{Q}, k, \eta)$
- 10. return Q

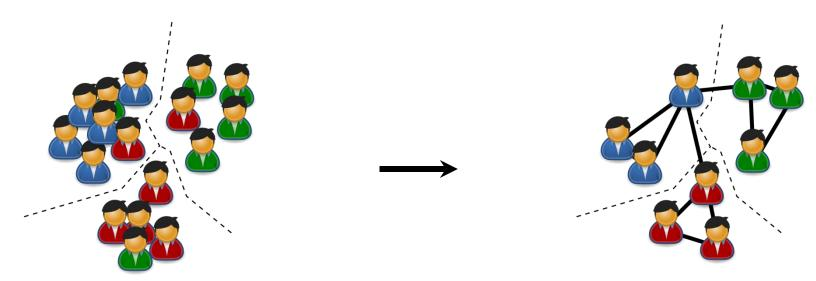
Starts with candidate communities

- Domain knowledge
- Partial communities
- Start with single vertices (later being extended using hill-climbing approach)
- ReMine algorithm for deriving patterns for communities [Zimmermann et al. 2010]



Description-Oriented Community Detection [Atzmueller et al., IS, 2015]

- Basic Idea: Pattern Mining for Community Characterization
 - Mine patterns in description space (tags/topics)
 Subgroups of users described by tags/topics
 - Optimize quality measure in community space
 Network/graph of users
 - Improve understandability of communities (explanation)



Direct Descriptive Community Mining

- Goal: Identification/description of communities with a high quality (exceptional model mining)
 - Input: Network/Graph + node properties (e.g., tags)
 - Output: k-best community patterns
- Description language: conjunctive expressions
- COMODO algorithm: Top-k pattern mining, based on SD-Map* algorithm for subgroup discovery
 - Discover k-best patterns
 - Search space: Conjunctions/tags
 - Apply standard community quality functions, e.g., Modularity [Newman 2004]

$$MOD(S) = \frac{1}{2m} \sum_{i,j} \left(A_{i,j} - \frac{d(i)d(j)}{2m} \right) \delta(C_i, C_j)$$

Community Detection on Attributed Graphs

■ Goal: Mine patterns describing such groups

Size	Community description	Size	Community description
519	80s	32	psychedelic AND minimal
240	gregorian_chant AND 80s	16	psychedelic AND 80s
215	girl_groups AND 80s	10	psychedelic AND brit_rock AND classic_rock
171	atmospheric	10	death_rock AND minimal AND 80s
122	synth_pop	10	death_rock AND 80s AND doom_metal

Merge networks + descriptive features, e.g., characteristics of users

- Target both
 - ■Community structure (some evaluation function) &
 - ■Community description (logical formula, e.g., conjunction of features, see above)

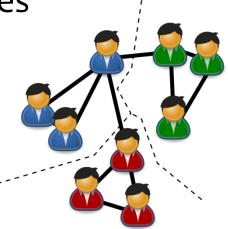
Transformation & Mining (I)

- Sources:
 - Database DB: Users described by attributes (e.g. used topics)
 - Graph G: Links between users (e.g. friend graph)
- Goal:

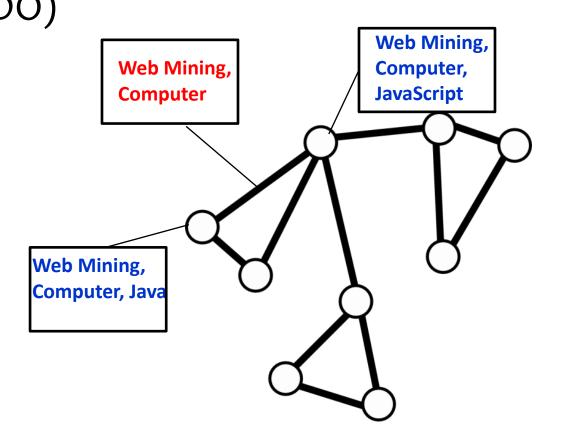
. . .

- Discover k best communities as subgroups of DB
- Maximizing community evaluation function on G
- Need to merge both data sources

User 1: {work, flickr, delicious} User 2: {business, production, sales} User 3: {php, web, internet}, {innovation, business, forschung} User 4: {work, flickr, delicious}, {library, android, emulation}, {php, web, internet}



Transformation & Mining (II)
Dataset of edges connecting two nodes
Described by intersection of labels of the two nodes
Additionally: Store nodes, and respective degrees
Apply top-k method w/ optimistic-estimate pruning (COMODO)



Algorithm 1 COMODO

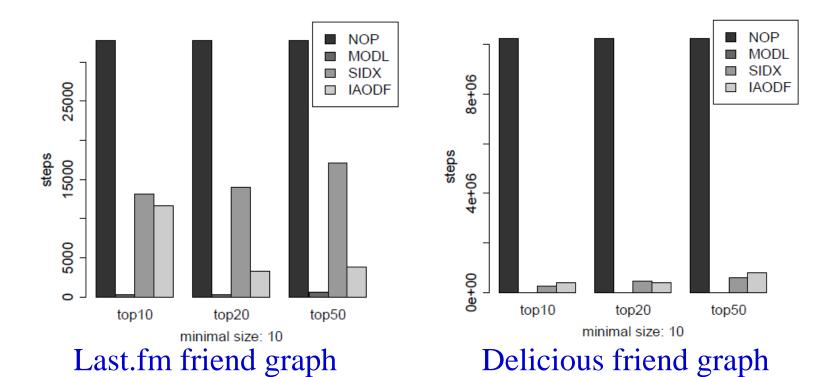
procedure COMODO-Mine (cf. [17] for an extended description)

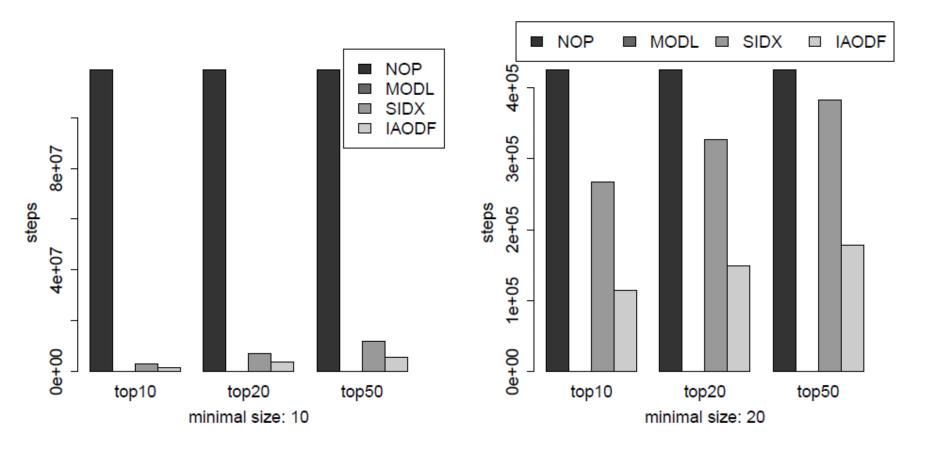
```
Input: Current community pattern tree CPT, pattern \hat{p}, priority queue top-k, int k (max. number
   of patterns), int maxLength (max. length of a pattern), int \tau_n (min. community size)
 1: COM = new dictionary: basicpattern \rightarrow pattern
 2: minQ = minQuality(top-k)
 3: for all b in CPT.getBasicPatterns do
       p = createRefinement(\hat{p}, b)
 4:
       COM[b] = p
 5:
 6:
       if size(p, CPT) > \tau_n then
7:
           if quality(p, F) > minQ then
 8:
               addToQueue(top-k, p)
               minQ = minQuality(top-k)
9:
10: if length(\hat{p}) + 1 < maxLength then
11:
        refinements = sortBasicPatternsByOptimisticEstimateDescending(COM)
12:
       for all b in refinements do
13:
           if optimisticEstimate(COM[b]) \geq minQ then
14:
                CCPT = qetConditionalCPT(b, CPT, minQ)
15:
               Call COMODO-Mine(CCPT, COM[b], top-k)
```

Algorithm utilizes special tree-structure & optimistic estimates for efficient processing

Optimistic Estimates

- Problem: Exponential Search Space
- Optimistic Estimate: Upper bound for the quality of a pattern and all its specializations
 Top-K Pruning





BibSonomy friend graph

Optimistic Estimate Pruning [Atzmueller et al. 2015]

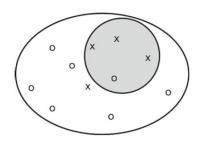
Friend Graph, LDA-100										
Method	Top k	$\tau_n = 5$	$\tau_n = 10$	$\tau_n = 20$	$\tau_n = 50$	$\tau_n = 70$				
MODL	5	619	619	619	87	15				
	10	1,654	1,654	1,654	87	15				
	20	4,104	4,104	4,104	87	15				
	50	48,460	30,287	47,945	87	15				
dMODL	5	420	420	420	87	15				
	10	1,393	1,393	1,393	87	15				
	20	3,479	3,688	3,676	87	15				
	50	34,620	51,041	50,236	87	15				
COIN	5	79,219,778	60,421,374	1,215,426	86	15				
	10	79,219,778	61,722,695	1,373,936	87	15				
	20	79,219,778	62,340,121	1,463,930	87	15				
	50	79,219,778	63,052,402	1,555,210	87	15				
No Pruning		79,375,495	69,971,088	3,205,222	87	15				

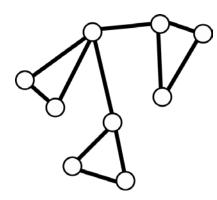
Agenda

- Motivation
- Subgroups & SNA
- Subgroup Discovery
- Community Detection
- ... on Attributed Graphs

■ Tools & Software Packages

■ Conclusions: Summary & Outlook





Tool: VIKAMINE

- Visual, Interactive and Knowledge-intensive Analysis and semantic MINing Environment
 - Pattern mining
 - Local exceptionality detection
 - Description-oriented community detection
 - Plugin/extension: Map/Reduce Big data
- Option: Include background knowledge, semantic annotation, ontologies
- http://www.vikamine.org (R-Package: rsubgroup.org)

VIKAMINE Features

Efficient automatic discovery algorithms

- Subgroup discovery
- Community detection
- Seamless integration of visualization methods
- Effective visualizations for ad-hoc analysis
- Eclipse-based Rich-Client application
- Open-Source: GNU LGPL license

Applications

- Medical domain: Clinical data, electronic patient records Atzmueller et al. 2005a,
- Educational pattern mining
- Industrial process analysis: Fault analysis
- Ubiquitous systems Hot spot analysis Temporal data mining Mining social data Spammer profiling Community detection ■ Link mining

Atzmueller et al. 2005b, Atzmueller & Puppe 2008, Atzmueller & Lemmerich 2009, Atzmueller et al. 2009, Puppe et al. 2008, Atzmueller & Lemmerich 2013, Atzmueller & Hilgenberg 2013, Scholz et al. 2013, Scholz et al. 2014]

You

Martin Atzmueller @ Vorhoof



x M Vikamine 2 File Project Run Window Help 🚺 💱 💵 🕆 🗙 😭 🖽 Ontology 🖽 Analysis 🔚 Interactive 🕞 | 🕍 Workbench Ex... 🛛 🗟 Statistics for current Subgroup 🔀 = # ¥γ 🔳 🛄 🗆 🗆 🗏 Attribute Navigator 🔀 Ð E \$ \sim class=bad Property Value M Bibsonomy-EvidenceNe Population Size 1000.0 🔺 🛃 All Attributes . 🛃 BibsonomySpammerDes Subgroup Size 1000.0 ac ID 💕 demo ΤР 300.0 🔓 age 🕞 datasets Target/Population 30.0% ^{OC} checking_status 💎 credit-g.arff Lift 1.00 Class > ontology 42 credit_amount Significance (P) <=1 🗁 sessions Credit_history ☑ RestaurantFinder-Survey 42 duration 💕 RFID-Mitarbeiter-Umfrac employment ☑ RFID-Student-Survey 42 existing_credits 💕 SDOW-Tags foreign_worker ^{oc} housing 42 installment_commitment ^{₿©} job TV+ TV-42 num_dependents SG+ 300.0 700.0 ⁰⁰ other_parties SG-0.0 0.0 other_payment_plans own_telephone 300 700 ^{oc} personal status 300 _property_magnitude ^{oc} purpose 🔍 🕂 💳 🖦 🖓 🗸 🗆 🗖 💐 Zoomtable 🛛 📳 Subgroup Workspace 42 residence_since Attributes Values ^{OC} savings_status ⊿ 🛃 Zoomtable >=2... <0 0<=X<200 checking stat no checking Checking_status credit_history delay... critical other existing cr... credit history existing paid employment foreign_worker <1 4<=X<7 1<=X<4 >=7 employment luhe ^{oc} housing \overline{a} foreign_worke yes no 🖉 Data View 🛛 📄 DataAnalysisPanel for free housing rent own Restriction Attribute unskilled resident high qualif/.. job skilled ed... busine.. used car furniture/equip. new car radio/tv purpose DataView Info: 1000 from 1000 111 ∎≎

Community Detection Software

∎ igraph (R):

- Different community detection methods (mostly methods for detecting disjoint communities)
 Modularity maximization, Walktrap, Label
 - propagation, INFOMAP, ...
- Linkcomm (R): detection of link communities (potentially overlapping)
- CPM
 - CFinder: http://www.cfinder.org/
 - Fast clique percolation (cp5): https://github.com/aaronmcdaid/MaximalCliques

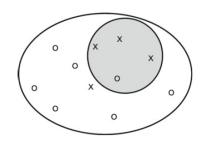
Community Detection Software

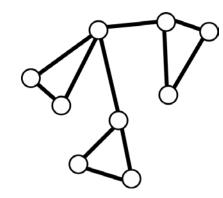
- SNAP (Stanford Network Analysis Platform): https://snap.stanford.edu/snap/description.html
- Overlapping communities:
 - COPRA: http://www.cs.bris.ac.uk/~steve/networks/copra/
 - MOSES: http://sites.google.com/site/aaronmcdaid/moses
- Description-oriented methods/attributed graphs
 - COMODO: <u>www.vikamine.org</u>
 - DCM:
 - http://www.patternsthatmatter.org/software.php#dcm
 - GAMER: <u>http://dme.rwth-aachen.de/de/gamer</u>
- Bipartite networks: http://danlarremore.com/bipartiteSBM/

Agenda

- Motivation
- Subgroups & SNA
- Subgroup Discovery
- Community Detection
- ... on Attributed Graphs
- Tools & Software Packages

Conclusions: Summary & Outlook





Summary

- Subgroup discovery & community detection enable the identification of subgroups at different levels & dimensions
 - Compositional
 - Structural + compositional
 - Providing explicit descriptions
- Both can be combined for obtaining descriptive community patterns according to standard community quality functions
- Efficient tools for detection & analysis

Outlook

- Challenges using ubiquitous & social data
 - Heterogeneous data & complex networks
 - Integration of multiplex networks & temporal information
 - Support for integration & analysis
 - Necessary: Efficient methods and tools for the mining of such data
- Extensions: Effective exploratory methods for analytics. Integrated assessment, mining & inspection

Subgroup and Community Analytics

Martin Atzmueller

University of Kassel, Research Center for Information System Design Ubiquitous Data Mining Team, Chair for Knowledge and Data Engineering

Computational Social Science Winter Symposium (CSSWS) 2015, Köln – 2015-12-01

References

- [Adnan et al. 2009] M. Adnan, R. Alhajj, J. Rokne (2009) Identifying Social Communities by Frequent Pattern Mining. Proc. 13th Intl. Conf. Information Visualisation, IEEE Computer Society, Washington, DC, USA, pp. 413–418.
- [Akoglu et al. 2012] L. Akoglu, H. Tong, B. Meeder, and C. Faloutsos (2012) Pics: Parameter-free Identification of Cohesive Subgroups in Large Attributed Graphs. Proc. SDM, SIAM, pp. 439– 450. Omnipress
- [Atzmueller 2015] Atzmueller, M (2015) Subgroup Discovery Advanced Review. WIREs: Data Mining and Knowledge Discovery, 5(1):35–49
- [Atzmueller 2007] M. Atzmueller (2007) Knowledge-Intensive Subgroup Mining Techniques for Automatic and Interactive Discovery, Vol. 307 of Dissertations in Artificial Intelligence-Infix (Diski), IOS Press
- [Atzmueller et al. 2004] M. Atzmueller, F. Puppe, H.-P. Buscher (2004) Towards Knowledge-Intensive Subgroup Discovery, Proc. LWA 2004, pp. 117–123.
- [Atzmueller & Puppe 2006] M. Atzmueller and F. Puppe (2006) SD-Map A Fast Algorithm for Exhaustive Subgroup Discovery. Proc. 10th European Conf. on Principles and Practice of Knowledge Discovery in Databases (PKDD 2006), pp. 6-17, Heidelberg, Germany. Springer Verlag
- [Atzmueller et al. 2005] M. Atzmueller, J. Baumeister, A. Hemsing, E.-J. Richter, and F. Puppe (2005) Subgroup Mining for Interactive Knowledge Refinement. In Proc. 10th Conference on Artificial Intelligence in Medicine AIME 05), LNAI 3581, pp. 453-462, Heidelberg, Germany, Springer Verlag.

- [Atzmueller et al. 2005] M. Atzmueller, F. Puppe, and H.-P. Buscher (2005) Profiling Examiners using Intelligent Subgroup Mining. In Proc. 10th International Workshop on Intelligent Data Analysis in Medicine and Pharmacology (IDAMAP-2005), pp. 46-51, Aberdeen, Scotland
- [Atzmueller & Puppe 2008] M. Atzmueller and F. Puppe (2008) A Case-Based Approach for Characterization and Analysis of Subgroup Patterns. Journal of Applied Intelligence, 28(3):210-221
- [Atzmueller & Hilgenberg 2013] M. Atzmueller and K. Hilgenberg (2013) Towards Capturing Social Interactions with SDCF: An Extensible Framework for Mobile Sensing and Ubiquitous Data Collection. In Proc. 4th International Workshop on Modeling Social Media (MSM 2013), Hypertext 2013, New York, NY, US. ACM Press.
- [Atzmueller & Lemmerich 2012] M. Atzmueller and F. Lemmerich (2012) VIKAMINE Open-Source Subgroup Discovery, Pattern Mining, and Analytics. In Proc. ECML/PKDD 2012: European Conference on Machine Learning and Principles and Practice of Knowledge Discovery in Databases, Heidelberg, Germany. Springer Verlag.
- [Atzmueller & Puppe 2005] M. Atzmueller and F. Puppe (2005) Semi-Automatic Visual Subgroup Mining using VIKAMINE. Journal of Universal Computer Science, 11(11):1752-1765, 2005.
- [Atzmueller & Lemmerich 2009] M. Atzmueller, F. Lemmerich (2009) Fast Subgroup Discovery for Continuous Target Concepts. Proc. International Symposium on Methodologies for Intelligent Systems, Vol. 5722 of LNCS, Springer, Berlin, pp. 1–15.
- [Atzmueller et al. 2012] M. Atzmueller, S. Doerfel, A. Hotho, F. Mitzlaff, and G. Stumme (2012) Faceto-Face Contacts at a Conference: Dynamics of Communities and Roles. In Modeling and Mining Ubiquitous Social Media, volume 7472 of LNAI. Springer Verlag, Heidelberg, Germany

- [Atzmueller & Lemmerich 2013] M. Atzmueller and F. Lemmerich (2013) Exploratory Pattern Mining on Social Media using Geo-References and Social Tagging Information. IJWS, 2(1/2)
- [Atzmueller & Mitzlaff 2011] M. Atzmueller and F. Mitzlaff (2011) Efficient Descriptive Community Mining. Proc. 24th International FLAIRS Conference, pages 459-464, Palo Alto, CA, USA. AAAI Press.
- [Atzmueller et al. 2015] M. Atzmueller, S. Doerfel, and F. Mitzlaff (2015) Description-Oriented Community Detection using Exhaustive Subgroup Discovery. Information Sciences. http://dx.doi.org/10.1016/j.ins.2015.05.008.
- [Atzmueller et al. 2009] M. Atzmueller, F. Lemmerich, B. Krause, and A. Hotho (2009) Who are the Spammers? Understandable Local Patterns for Concept Description. In Proc. 7th Conference on Computer Methods and Systems, Krakow, Poland. Oprogramowanie Nauko-Techniczne.
- [Berlingerio et al. 2013] M. Berlingerio, F. Pinelli, and F. Calabrese (2013) ABACUS: Apriori-BAsed Community discovery in mUltidimensional networkS. Data Mining and Knowledge Discovery, Springer, 27(3).
- [Boden et al. 2012] B. Boden, S. Günnemann, H. Hoffmann, and T. Seidl (2012) Mining Coherent Subgraphs in Multi-Layer Graphs with Edge Labels. Proc. 18th ACM SIGKDD International Conference on Knowledge Discovery and Data Mining. New York, USA: ACM Press
- [Bothorel et al. 2015] C. Bothorel, J. D. Cruz, M. Magnani, B. Micenkova (2015) Clustering Attributed Graphs: Models, Measures and Methods. arXiv:1501.01676

- [Bringmann et al. 2011] B. Bringmann, S. Nijssen, and A. Zimmermann (2011) Pattern-based Classification: A Unifying Perspective. arXiv:1111.6191
- [Clauset et al. 2004] A. Clauset, M. E. J. Newman, C. Moore (2004) Finding Community Structure in Very Large Networks. arXiv:cond-mat/0408187
- [Cruz et al. 2011] J. D. Cruz, C. Bothorel, F. and Poulet (2011) Entropy Based Community Detection in Augmented Social Networks. Computational Aspects of Social Networks, pp. 163-168
- [Dang & Viennet 2012] T. A. Dang and E. Viennet (2012) Community Detection Based on Structural and Attribute Similarities. Proc. International Conference on Digital Society (ICDS), pp. 7-14
- [Duivestein et al. 2015] W. Duivesteijn, A.J. Feelders, and A. Knobbe (2015) Exceptional Model Mining - Supervised Descriptive Local Pattern Mining with Complex Target Concepts. Data Mining and Knowledge Discovery
- [Fortunato 2010] S. Fortunato (2010) Community Detection in Graphs, Physics Reports 486 (3-5)
- [Freeman 1978] L. Freeman (1978) Segregation In Social Networks, Sociological Methods & Research 6 (4)

- [Ge et al. 2008] R. Ge, M. Ester, B. J. Gao, Z. Hu, B. Bhattacharya, and B. Ben-Moshe (2008) Joint Cluster Analysis of Attribute Data and Relationship Data: The Connected k-Center Problem, Algorithms and Applications. Acm Trans. Knowl. Discov. Data, 2(2)
- [Girvan & Newman 2002] M. Girvan, M. E. J. Newman (2002) Community Structure in Social and Biological Networks, PNAS 99 (12)
- [Günnemann et al. 2013] S. Günnemann, I. Färber, B. Boden, T. Seidl (2013) GAMer: A Synthesis of Subspace Clustering and Dense Subgraph Mining. Knowledge and Information Systems (KAIS), Springer
- [Kannan et al. 2004] R. Kannan, S. Vempala, A. Vetta (2004) On Clustering: Good, Bad and Spectral. Journal of the ACM, 51(3)
- [Kloesgen 1996] Klösgen, W. (1996) Explora: A Multipattern and Multistrategy Discovery Assistant. In Fayyad, U. M., Piatetsky-Shapiro, G., Smyth, P., and Uthurusamy, R., editors, Advances in Knowledge Discovery and Data Mining, pp. 249–271. AAAI Press.
- [Lancichinetti 2009] A. Lancichinetti, S. Fortunato (2009) Community Detection Algorithms: A Comparative Analysis. arXiv:0908.1062
- [Lazarsfield & Merton 1954] P. F. Lazarsfeld, R. K. Merton (1954) Friendship as a Social Process: A Substantive and Methodological Analysis. Freedom and Control in Modern Society, 18(1), 18-66

- [Leman et al. 2008] D. Leman, A. Feelders, and A. Knobbe (2008). Exceptional Model Mining. In Proc. European Conference on Machine Learning and Principles and Practice of Knowledge Discovery in Databases, volume 5212 of Lecture Notes in Computer Science, pages 1–16. Springer.
- [Lemmerich et al. 2012] F. Lemmerich, M. Becker, and M. Atzmueller (2012) Generic Pattern Trees for Exhaustive Exceptional Model Mining. In Proc. ECML/PKDD, Heidelberg, Germany. Springer
- [Leskovec et al. 2010] J. Leskovec, K. J. Lang, and M. Mahoney (2010) Empirical Comparison of Algorithms for Network Community Detection. Proc. 19th International Conference on World Wide Web, pp. 631-640. ACM
- [McPherson et al. 2011] M. McPherson, L. Smith-Lovin, and J. M. Cook (2001) Birds of a Feather: Homophily in Social Networks. Annual Review of Sociology, 415-444
- [Mitzlaff et al. 2011] F. Mitzlaff, M. Atzmueller, D. Benz, A. Hotho, and G. Stumme (2011) Community Assessment using Evidence Networks. In Analysis of Social Media and Ubiquitous Data, volume 6904 of LNAI
- [Mitzlaff et al. 2013] F. Mitzlaff, M. Atzmueller, D. Benz, A. Hotho, and G. Stumme (2013) User-Relatedness and Community Structure in Social Interaction Networks. CoRR/abs, 1309.3888
- [Moser et al. 2009] F. Moser, R. Colak, A. Rafiey, and M. Ester (2009) Mining Cohesive Patterns from Graphs with Feature Vectors. Proc. SDM (Vol. 9), pp. 593-604.

- [Newman 2004] M. E. Newman (2004). Detecting community structure in networks. The European Physical Journal B-Condensed Matter and Complex Systems, 38(2), 321-330.
- [Newman 2006] M. E. Newman 2006) Modularity and Community Structure in Networks. PNAS, 103(23), 8577-8582.
- [Palla et al. 2005] G. Palla, I. Derenyi, I. Farkas, and T. Vicsek (2005) Uncovering the Overlapping Community Structure of Complex Networks in Nature and Society. Nature, 435(7043), 814-818
- [Pool et al. 2014] S. Pool, F. Bonchi, M. van Leeuwen (2014) Description-driven Community Detection, Transactions on Intelligent Systems and Technology 5 (2)
- [Psorakis et al. 2011] I. Psorakis, S. Roberts, M. Ebden, and B. Sheldon. Overlapping Community Detection using Bayesian Non-Negative Matrix Factorization. Phys. Rev. E 83, 066114
- [Puppe et al. 2008] F. Puppe, M. Atzmueller, G. Buscher, M. Huettig, H. Lührs, and H.-P. Buscher (2008) Application and Evaluation of a Medical Knowledge-System in Sonography (SonoConsult). In Proc. 18th European Conference on Artificial Intelligence (ECAI 20008), pp. 683-687
- [Ruan et al. 2013] Y. Ruan, D. Fuhry, and S. Parthasarathy (2013). Efficient Community Detection in Large Networks Using Content and Links. Proc. 22nd International Conference on World Wide Web, pp. 1089–1098, ACM.

- [Scholz et al. 2013] C. Scholz, M. Atzmueller, M. Kibanov, and G. Stumme (2013) How Do People Link? Analysis of Contact Structures in Human Face-to-Face Proximity Networks. Proc. ASONAM 2013, New York, NY, USA, 2013. ACM Press.
- [Scholz et al. 2014] C. Scholz, M. Atzmueller, M. Kibanov, and G. Stumme. Predictability of Evolving Contacts and Triadic Closure in Human Face-to-Face Proximity Networks. Journal of Social Network Analysis and Mining, 4(217), 2014.
- [Tang & Liu 2010] L. Tang and H. Liu (2010) Community Detection and Mining in Social Media. Synthesis Lectures on Data Mining and Knowledge Discovery, 2(1), 1-137. Morgan & Claypool Publishers
- [Steinhaeuser & Chawla 2008] K. Steinhaeuser, N. V. Chawla (2008) Community Detection in a Large Real-World Social Network. Social Computing, Behavioral Modeling, and Prediction, pp. 168–175, Springer
- [Silva et al. 2012] A. Silva, W. Meira Jr., and M. J. Zaki (2010) Structural Correlation Pattern Mining for Large Graphs. Proc. Workshop on Mining and Learning with Graphs. MLG '10, pp. 119–126. New York, NY, USA: ACM.
- [Smith et al. 2014] L. M. Smith, L. Zhu, K. Lerman, and A. G. Percus. Partitioning Networks with Node Attributes by Compressing Information Flow. arXiv:1405.4332
- [Scholz et al. 2013] C. Scholz, M. Atzmueller, A. Barrat, C. Cattuto, and G. Stumme (2013). New Insights and Methods For Predicting Face-To-Face
- Contacts. Proc. 7th Intl. AAAI Conference on Weblogs and Social Media, Palo Alto, CA, USA, AAAI Press.
- [Wassermann & Faust 1994] S. Wasserman, and K. Faust (1994) Social Network Analysis: Methods and Applications. Structural Analysis in the Social Sciences. Cambridge University Press, 1 edition.

- [Wrobel 1997] S. Wrobel (1997) An Algorithm for Multi-Relational Discovery of Subgroups. In Proc. 1st Europ.
 Symp. Principles of Data Mining and Knowledge Discovery, pages 78–87, Heidelberg, Germany. Springer Verlag.
- [Xie et al. 2013] J. Xie, S. Kelley, and B. K. Szymanski (2013) Overlapping Community Detection in Networks: The State-of-the-art and Comparative Study. ACM Comput. Surv., 45(4):43:1–43:35.
- [Xu et al. 2012] Z. Xu, Y. Ke, Y. Wang, H. Cheng, and J. Cheng (2012) A Model-based Approach to Attributed Graph Clustering. Proc. ACM International Conference on Management of Data. SIGMOD '12, pp. 505–516, New York, NY, USA. ACM.
- [Yang et al. 2013] J. Yang, J. McAuley, and J. Leskovec (2013) Community Detection in Networks with Node Attributes. Proc. IEEE International Conference on Data Mining (ICDM), pp. 1151–1156. IEEE Press, Washington, DC, USA
- [Zachary, 1977] W. W. Zachary (1977) An Information Flow Model for Conflict and Fission in Small Groups. Journal of Anthropological Research, 452-473.
- [Zhou et al. 2009] Y. Zhou, H. Cheng, and J. X. Yu (2009) Graph Clustering Based on Structural/Attribute Similarities. Proc. VLDB Endow., 2(1), 718–729.